
P#LARIS RAINGER



For the past two decades, RANGER has set the standard through industry-leading innovation, unmatched capability, and unrelenting toughness, making it the number one utility side-by-side for over 10-years running.

2020 LINEUP

1000 FAMILY 3-SEAT & CREW

P. **14**







RANGER CREW 1000







RANGER CREW XP 1000



RANGER XP 1000 Northstar Edition



RANGER CREW XP 1000 NORTHSTAR EDITION



RANGER XP 1000 High lifter edition



RANGER CREW XP 1000 High lifter edition

570 FULL-SIZE 3-SEAT & CREW

P. **60**







RANGER CREW 570-6 FULL-SIZE

570/500 MID-SIZE 2-SEAT & CREW P. **62**



RANGER 500



RANGER CREW 570-4

CONTENTS

14 16 18

62

72

DOO FAMILY 3-SEAT & CREW
ROOFS
WINDSHIELDS
REAR PANELS
DOORS
CAB COMFORT & CONVENIENCE
ELECTRICAL
WINCHES
PROTECTION
RIDE COMMAND & AUDIO
STORAGE
OMMON ACCESSORIES
POLARIS NORTHSTAR COOLERS
HUNT
COLD WEATHER
PLOWS
LIGHTING
WHEELS & TIRES
70 FULL-SIZE 3-SEAT & CREW
/
70/500 MID-SIZE 2-SEAT & CREW
ROOFS & DOORS
WINDSHIELDS & REAR PANELS
CONVENIENCE & PROTECTION
WINCHES
STORAGE
P 900 3-SEAT & CREW
P 900 3-SEAT & CREW WINCHES
P 900 3-SEAT & CREW WINCHES ROOFS
P 900 3-SEAT & CREW WINCHES ROOFS WINDSHIELDS
P 900 3-SEAT & CREW WINCHES ROOFS WINDSHIELDS REAR PANELS & DOORS
P 900 3-SEAT & CREW WINCHES ROOFS WINDSHIELDS REAR PANELS & DOORS CAB COMFORT & CONVENIENCE
P 900 3-SEAT & CREW WINCHES ROOFS WINDSHIELDS REAR PANELS & DOORS CAB COMFORT & CONVENIENCE STORAGE
P 900 3-SEAT & CREW WINCHES ROOFS WINDSHIELDS REAR PANELS & DOORS CAB COMFORT & CONVENIENCE
P 900 3-SEAT 8 CREW WINCHES ROOFS WINDSHIELDS REAR PANELS 8 DOORS CAB COMFORT 8 CONVENIENCE STORAGE PROTECTION
P 900 3-SEAT & CREW WINCHES ROOFS WINDSHIELDS REAR PANELS & DOORS CAB COMFORT & CONVENIENCE STORAGE

NANGEN 130 100111	00
PARTS & GARAGE	84
OIL & LUBRICANTS	84
MAINTENANCE	86
HD PARTS	90
SERVICE PARTS	92
BATTERY & LIFTS	94
GARAGE & TRAILERING	96

APPAREL & HELMETS	98
OUTERWEAR & PROTECTION	98
LIFESTYLE & CAPS	104
CAMO & GIFTS	106







XP 1000

RANGER PRO SHIELD


CAB SYSTEM

WINCHES

STORAGE

LIGHTING





STANDARDS HIGH. WE DO.







WE HOLD OUR PARTNERS TO THE SAME STANDARDS



WHEELS, TIRES & LIGHTING DESIGNED WITH

POLARIS TO MAXIMIZE PERFORMANCE

MBQUART *

IGNITE AND FUEL YOUR PASSION FOR PRECISE



PRODUCTS SO GOOD THEY REPLACE OR REPAIR THEM FOR LIFE



MAKING PRODUCTS FOR AVID





ENGINEERED FOR MORE



DRIVEN TO DO MORE. RANGER is the world's most trusted, most capable, work partner in the world. Developed and tested along with the vehicle, Polaris Engineered Accessories are designed for seamless integration and simple installation to get more done, year-round.

DO MORE

LOCK & RIDE

P. 36

CARGO BOX VERSATILITY

Lock & Ride mounting locations allow for limitless customization to let you work the way you want.

SUPERIOR INTEGRATION

PRO HEAVY DUTY SERIES

WINCHIES P. 28

INTEGRATED WINCH MOUNT & PRE-WIRED

Designated mounting points and pre-wired contactors ensure a perfect fit and the strongest place to attach the Polaris Engineered winch - the most dependable winch for your RANGER. With wiring built right into the vehicle, we made this the easiest RANGER winch ever made to install.



P. 46

INTEGRATED PLOW MOUNT

The attachment points for the best-in-class Glacier® Plow System are integrated right at the factory and feature an innovative drive-up and go installation process.



P. 26

PLUG & PLAY ELECTRICAL ()-

A revolution in electrical accessory integration, the Polaris PULSE Electrical System allows for a simple Plug & Play approach for adding power to Polaris Engineered Accessories.

INDUSTRY-LEADING COMFORT

THE BEST **SEALING CAB**

With the profile channels engineered into the roll cage, body plastics molded to seal and cab accessories designed to keep the elements out, the RANGER Pro Shield Cab System offers an industry-leading dust seal.



P. 10



INDUSTRY-LEADING **COMFORT**

Look for the RANGER PRO SHIELD Logo for the 4 components to customize your RANGER with the industry's tightest sealing cab.



ULTIMATE CLARITY

Tempered safety glass, clear to see through and shatterproof.

COLOR MATCHED

Key color matched accent panels available for all XP 1000 & 1000 models.

PROTECTION

Inner & outer shells are made from high-quality, injection-molded plastics using a state-of the art process to shield from the elements and more.

EASY-ON/OFF **HINGES**

Once installed, the pin system allows for easy on & off.

DURABLE **CONSTRUCTION**

With a 2.5 cm tube steel frame these doors can handle the rigors of the off-road.

THE RANGER PRO SHIELD

CAB SYSTEM DOMINATES



We set out to develop the best-performing, tightest-sealing cab. Dust, water, noise - tested to military standards

- The results speak for themselves.











AVAILABLE FOR

RANGER XP 1000 **8 RANGER 1000**

P&LARIS®

ENGINEERED

A FRAME DESIGNED FOR A CAB

03/3/0/05/2-113

All RANGER cab components fit perfectly to the contours of the RANGER XP 1000 and RANGER 1000 profile tube cab frame, floor and body panels, allowing for a 360° gasket seal, seamless fit and installation providing

unprecedented protection from the elements.





SUPERIOR

Right from the factory, your vehicle is built to make essential accessories like winches and plows easy to use day-in and day-out. Mounting brackets are designed into the oversized factory bumper and wiring is routed securely and properly. When it comes to RANGER, Polaris Engineered Accessories make work easier so you can get more done.







POLARIS ENGINEERED WINCH FEATURES



Tested **1,200+** pulls at max load, it works when you need it to



Built to withstand 29°C temperatures



Sealed motor & heavy duty gears **OPERATE** FULLY SUBMERGED **UNDERWATER**



MILITARY tested & approved







To install the plow, simply lift the mount lock handle and pull forward.

GLACIER® FEATURES



No loss of factory ground clearance when not plowing.



Don't have to crawl under the machine to release the plow blade from the vehicle.



No trimming of vehicle plastic or fascia required to mount plow or winch.

> ANGLE YOUR BLADE RIGHT FROM YOUR SEAT













RANGER XP 1000 & RANGER 1000

MAKE IT YOURS.

WORK HARD AND GET IT DONE with Polaris Engineered Accessories for your RANGER. Start with the ultimate in all-season performance and comfort with the best cab components in the industry. Find everything you need to outfit your RANGER for the task at hand.

HUNT

■ ROOFS	P. 16
■ STORAGE	P. 36
■ LIGHTING	P. 50
■ HUNT ACCESSORIES	P. 42

RANCH

■ WINDSHIELDS	P. 18
■ REAR PANELS	P. 20
■ PROTECTION	P. 30
■ STORAGE	P. 36
■ WHEELS & TIRES	P. 52

WORK

■ DOORS	P. 22
■ WINCHES	P. 28
■ STORAGE	P. 36
LIGHTING	P 50

TRAIL

DOORS	P. 22
WINCHES	P. 28
STORAGE	P. 36
LIGHTING	P. 50

ROOFS



POLY **VS** STEEL'

- Water run-off
- Polaris PULSE Plug & Play
- Liner ready
- Lightweight

- Heavy duty/durable
- Low profile
- Unique style







EASY AND FAST INSTALLATION

TO SHIELD AGAINST DRIVING RAIN OR THE BLISTERING SUN,

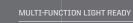
a roof is the first must-have of the Polaris Engineered cab components. Choose from poly or steel, and get on your way with protective peace of mind.



PREMIUM & SPORT ROOF FEATURES

SEE AUDIO OPTIONS P. 32





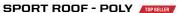


POLY

Lightweight, durable and impact-resistant. A poly roof can take the abuse of a tough trail and still protect.



- » POLARIS PURSUIT CAMO 2882913
- » BLACK 2882912 XP 1000 '17-20, 1000 '20
- TNCLLINES BODE LINER PRO SHIELD



- » BLACK 2882911 XP 1000 '17-20 1000 '20



LINERS Get a touch of premium

comfort, reduce cab noise and hide wiring. Included with Premium Poly Roofs.

PREMIUM ROOF LINER

» 2882914

XP 1000 '17-20, 1000 '20 WORKS WITH 2882911, 2882912, 2882913



PREMIUM ROOF CREW - POLY

» POLARIS PURSUIT CAMO • 2883277 CREW XP 1000 '17-20, CREW 1000 '20

ROOF LINER INCLUDED WITH CAMO





» BLACK • 2883274 CREW XP 1000 '17-20 CREW 1000 '20





PREMIUM ROOF LINER - CREW

» 2883457

CREW XP 1000 '17-20, CREW 1000 '20



PLUG & PLAY

STEEL ROOFS NOT COMPATIBLE WITH OVERHEAD PULSE



For the ultimate in strength and protection.

HD ROOF - STEEL

» 2879881

XP 1000 '17-20, 1000 '20 ROOF LINER INCLUDED






» 2880334

CREW XP 1000 '17-20, CREW 1000 '20

WINDSHIELDS



GLASS 5 POLY

- Superior optical clarity
- · Scratch resistant
- · Curved to fit, seals tight · Cold weather/ heavy duty
- Wiper ready

- Lightweight, flexible, easy to store/remove
- · Impact-resistant
- · 360° seal keeps out rain and dust



Hard Coat

Hard Coat





AIRTIGHT **GASKET SEAL**



MULTI-**FUNCTION FEATURES**

3-Position Adjustable Venting Closed

TIP-OUT WINDSHIELD - GLASS TOPSELLET

- · Offers 3 positions-open, closed and vented
- · Tip-out design allows for partial venting or open-air freedom
- · Gas shocks assist in easy opening and closing
- 360° gasket for reliable protection and comfort
- · Automotive-style curved glass
- · Scratch-resistant safety glass
- Improved interior sound dampening
- Bolt-on design installs directly
- Designated mounting locations

» 2882874

XP 1000 '18-20, CREW XP 1000 '19-20, CREW 1000 '20, 1000 '20



LOCK & RIDE FULL WINDSHIELD - GLASS TOPSELLET

- · Provides the highest level of scratch resistance
- · 360° gasket for reliable protection and comfort
- Automotive-style curved glass
- · Scratch-resistant safety glass
- · Improved interior sound dampening and optimized visibility

XP 1000 '17-20, CREW XP 1000 '17-20. CREW 1000 '20, 1000 '20

HARD COAT POLY // **30X** MORE SCRATCH RESISTANT



FULL WINDSHIELD VENTED

- HARD COAT POLY TOPSELLER
- · Frameless design for maximum visibility
- · Added vents for airflow on a hot day or defrosting on a cold day
- » 2883266

XP 1000 '17-20, CREW XP 1000 '17-20,



LOCK & RIDE

FULL WINDSHIELD - HARD COAT POLY

- » 2883300



HARD COAT POLY ANALY

- · Frameless design for maximum visibility

XP 1000 '17-20, CREW XP 1000 '17-20, CREW 1000 '20, 1000 '20

Two venting options: fully sealed, flip-down or remove upper half for some protection with maximum ventilation

ADD ALL-WEATHER VISIBILITY WINDSHIELD WIPER &

WASHER SYSTEM

P. 24

» 2884139

XP 1000 '18-20, CREW XP 1000 '19-20, CREW 1000 '20,



FULL WINDSHIELD - POLY

- · Frameless design for maximum visibility
- » 2883278
- XP 1000 '17-20, CREW XP 1000 '17-20. CREW 1000 '20, 1000 '20



- Deflects air flow from straight on, but still provides air flow in the cab
- » 2883301

XP 1000 '17-20, CREW XP 1000 '17-20, CREW 1000 '20, 1000 '20

HARD COAT POLY WINDSHIELD WIPER & WASHER MOUNTING BRACKET

• Required to use wiper on 2883266 or 2883300


1000 '20



» 2207624 XP 1000 '17-20, CREW XP 1000 '17-20, CREW 1000 '20,

19

REAR PANELS



GLASS 💯 POLY

- Superior optical clarity (automotive level)
- Scratch resistant
- Curved to fit, seals tightCold weather/ Heavy duty
- Lightweight, flexible, easy to store/remove
- Impact-resistant
- · Tight seal keeps out rain and dust




















- Sliding window provides ventilation, cab comfort and access to cargo in rear box
- » 2879015

XP 1000 '17-20, CREW XP 1000 '17-20, CREW 1000 '20, 1000 '20





LOCK & RIDE

REAR PANEL - GLASS TOPSELLET

- » 2879013
- XP 1000 '17-20, CREW XP 1000 '17-20, CREW 1000 '20, 1000 '20



LOCK & RIDE REAR PANEL POLY POLARIS PURSUIT CAMO

- Strong, thick polycarbonate provides outstanding impact and scratch resistance
- Installs in contours of cab frame with 360° gasketing for outstanding protection, comfort, fit and finish
- · Dot matrix screen printing allows for rear visibility
- » 2883774

XP 1000 '17-20, CREW XP 1000 '17-20, CREW 1000 '20, 1000 '20





- Strong, thick polycarbonate provides outstanding impact and scratch resistance
- Installs in contours of cab frame with 360° gasketing for outstanding protection, comfort, fit and finish
- .. 0000770
- XP 1000 '17-20, CREW XP 1000 '17-20, CREW 1000 '20, 1000 '20



20

THE BEST CAB COMPLETED

PREMIUM POLY DOORS POLY DOORS CANVAS DOORS KEY FEATURES POWER WINDOW DOORS MANUAL CRANK WINDOW DOORS HALF DOORS RANGER HUNTER DOORS RANGER CLEARVIEW DOORS ZIP WINDOW DOORS PRO SHIELD RANGER PRO SHIELD CAB SYSTEM PRO SHIELD PRO SHIELD CAB SYSTEM PRO SHIELD GLASS / POWER GLASS / MANUAL CRANK WINDOW TYPE / VENTILATION NA / OPEN TOP GLASS / HINGED GLASS / HINGED CLEAR POLY / ZIPPED VISIBILITY UPPER UPPER UPPER UPPER UPPER + LOWER UPPER + PARTIAL LOWER STORAGE COMPARTMENT STANDARD STANDARD STANDARD STANDARD AUDIO-READY / SPEAKER MOUNT STANDARD, PRE-WIRED PREMIUM TPE LINER STANDARD STANDARD STANDARD COLORED ACCENT PANELS AVAILABLE IN BUTIT-IN FLOOR LIGHT. SPECIAL FEATURES COLORED ACCENT PANELS AVAILABLE DURABLE POLY CONSTRUCTION. POLARIS PURSUITICAMO DURABLE POLY CONSTRUCTION COLORED ACCENT PANELS AVAILABLE AVAILABLE POLARIS PURSUITICAMO MANUAL CRANK WINDOW HALF ZIP WINDOW POWER WINDOW RANGER HUNTER RANGER CLEARVIEW Tough clear poly shell extends from the bottom of the The ultimate door offering power A premium, door offering manual Provides lower protection Deliver nearly uninterrupted visibility and maximum Lightweight, durable protection with door until it meets the upper-hinged glass window. ambient lighting inside the cab. windows, switches mounted on the crank windows for airflow from the off-road with an adjustable zipper ventilation and see-through Premium Polaris Pursuit Camo pattern offers Tough clear poly shell extends from the bottom of the door and built-in floor light. adjustment in the cab. bottom panel. open-air experience. extensive camo coverage. door until it meets the upper-hinged glass window. Premium Doors come with Gloss Black Exterior Door Accent Panels, images shown with optional Exterior Door Accent Panels. . **DOORS**

GET UNMATCHED PERFORMANCE AND THE BEST SEAL with the RANGER Pro Shield Cab System door line

🔾 360° **Gasket Seal**

EASY TO CLEAN **TPE LINER**

O BUILT-IN STORAGE

AUDIO-READY

VENTILATION OPTIONS







Half Doors -

2882559

Poly





RANGER Hunter Doors -

Polaris Pursuit Camo

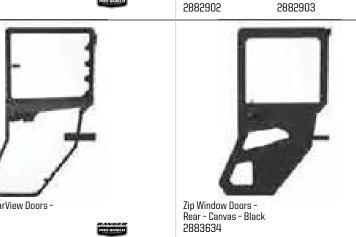
2883229



// Install easily with a single screw

RANGER ClearView Doors

2882901





Metallic /// FRONT 2882870-555 REAR 2883829-555

PULSE Detroit Spring

Poly - Black

2884338

Power Window Doors -

Polaris Pursuit Camo

FRONT 2882870-587 REAR 2883829-587



White

2882870-566

2883829-566

Black Cherry // N/=1/1/ 2882870-756 2883829-685 2883829-756 Pearl

Manual Crank Window Doors -

Poly - Black

2882561

Maroon Metallic 2882870-754 2883829-754



Sage Green 2883499-560 2883843-560 // Painted plastic and clear-coated for UV protection

Military Tan #N=W 2882870-686

Magnetic Gray 2882870-603

Orange Rust ANSW 2882870-750

Suede Metallic 2882870-577

Matte Titanium #N#W 2882870-632

Sunset

2883829-520

2883829-632 Red Metallic 2882870-520

// Comes as a pair

Zip Window Doors -

Canvas - Black

Zip Window Doors -

Canvas - Polaris Pursuit Camo

Steel Blue *- N=W-*

2882870-765 2883829-765

For required Polaris PULSE installation items, see P. 26





8-VENT HEATER & **DEFROST SYSTEM**



- Easily control the climate inside your cab
- · Helps defrost windshields and keeps you
- · Heat and fan dash-mounted controls
- Manual vents

» 2882753 XP 1000 ONLY

XP 1000 '18-19, CREW XP 1000 '19-20 » 2884066 / N=W 1000 DNLY

CREW 1000 '20, 1000 '20

NEED ADAPTER: 2884163 ON CREW 1000

» CREW HEATER ADAPTER KIT / 1000 ONLY 2884163

CREW 1000 '20

HEATED SEAT SYSTEM -3 PASSENGER XP1000 ONLY

- · Increase your comfort in the colder months with heated seats
- Installs into stock seats
- » 2882905

XP 1000 '18-20, CREW XP 1000 '19-20 CREW: FITS FRONT SEATS ONLY



WINDSHIELD WIPER & WASHER SYSTEM NEW TOTAL STATE OF THE STATE O



» 2883974

XP 1000 '18-20, CREW XP 1000 '19-20, CREW 1000 '20, 1000 '20

HARD COAT POLY WINDSHIELD WIPER & WASHER SYSTEM MOUNTING BRACKET

» 2207624

XP 1000 '17-20, CREW XP 1000 '17-20, CREW 1000 '20, 1000 '20 REQUIRED TO USE WIPER ON 2883266 OR 2883300





FLOOR MATS - 3 SEAT

» 2882780 XP 1000 ONLY

CREW XP 1000 '19-20, XP 1000 '18-20 CREW: FITS FRONT SEATS ONLY

» 2884247 / N=W 1000 ONLY

CREW 1000 '20, 1000 '20

CAB SEAL SYSTEM - 3 SEAT

• Included in all Premium and Poly Doors

XP 1000 '18-20, CREW XP 1000 '19-20, 1000 '20



NOISE REDUCTION SYSTEM

» 2883489

XP 1000 '18-20, CREW XP 1000 '19-20, CREW 1000 '20, 1000 '20 DESIGNED TO ATTACH TO THE REAR CLOSURE PANEL OF YOUR RANGER CAB, THE SOUND ABSORBING MATERIAL REDUCES UNWANTED NOISE FOR A QUIETER CAB

With Polaris PULSE it's easy to add all your electrical accessories. See P. 26 to learn more.









Red light is great for

Green light is perfect for navigating in the dark

Blue light is ideal for

night riding

- · LED dome light provides white, red, green and blue lighting options
- Battery-operated. Recharges when the vehicle is on
- · Can be removed to use as a flashlight in and around your vehicle
- » 2882871

XP 1000 '18-20, CREW XP 1000 '19-20, CREW 1000 '20, 1000 '20

REMOTE GARAGE DOOR OPENER BY HOMELINK®

· HomeLink* technology allows you to control up to two garage doors

» 2882892

XP 1000 '18-20, CREW XP 1000 '19-20.

A Requires Battery Connection Cable 2879685





POLARIS RANGER XP FULL-SIZE SEATSAVER® - SPLIT BENCH SEAT XP1000 ONLY

- · Covers the back and bottom of seat
- » POLARIS PURSUIT CAMO 2883244-587
- » CARHARTT® BROWN 2883244-218
- » CARHARTT® GRAVEL 2883244-458 XP 1000 '18-20, CREW XP 1000 '19-20 CREW: FITS FRONT SEATS ONLY



WORK BEACON LED LIGHT

- · 15.2 m of illumination 360° around your vehicle
- Ideal for plowing, hunting and nighttime utility work
- Break-away construction protects the light in areas with tight clearance
- · Mounted to the vehicle on the rear of the ROPS
- Easily hinge the light up during use and hinge it down when in transit
- » 2883265

XP 1000 '18-20, CREW XP 1000 '19-20, CREW 1000 '20, 1000 '20

REVERSE WARNING ALERT #\\| \| \| \| \|

» 2883246

XP 1000 '18-20, CREW XP 1000 '19-20, CREW 1000 '20, 1000 '20 AUTOMATICALLY ACTIVATED WHENEVER THE VEHICLE



» 2882764

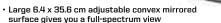
XP 1000 '18-20, CREW XP 1000 '19-20, CREW 1000 '20, 1000 '20

LARGE REAR VIEW MIRROR TOP SELLER

» 2879969

XP 1000 '17-20, CREW XP 1000 '17-20, CREW 1000 '20, 1000 '20

WIDE ANGLE REAR VIEW MIRROR



XP 1000 '17-20, CREW XP 1000 '17-20, CREW 1000 '20, 1000 '20

25

3-SEAT & CREW

EA C



RANGER 1000 FAMILY

Polaris PULSE is a revolutionary way to provide additional power locations on your vehicle, and makes adding electrical accessories a snap. Electrical accessories are easier to install on the roof, with designated routing areas and plug and play connections. Look for

Polaris to identify Polaris PULSE ready accessories.

ADD ELECTRICAL SYSTEM ACCESSORIES IN 4 EASY STEPS

P. 25

P. 28

P. 34

P. 50

STEP 2

ELECTRICAL ACCESSORIES

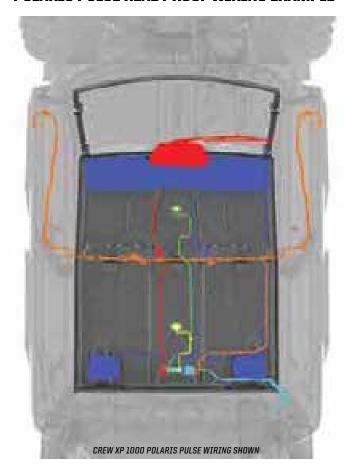
STEP 1		
CHOOSE A POLARIS PULSE READY ROOF	3-SEAT	CREW
Premium Roof - Poly - Polaris Pursuit Camo	2882913	2883277
Premium Roof - Poly - Black	2882912	N/A
Sport Roof - Poly - Black	2882911	2883274

THE FOLLOWING ACCESSORIES EASILY PLUG
INTO THE FACTORY INSTALLED POLARIS PULSE

8-Vent Heater & Defrost System, Heated Seats P. 24

ADD THE POLARIS PULSE ROOF 6 3-SEAT CREW Polaris PULSE Roof 6 2882904 X X

POLARIS PULSE READY ROOF WIRING EXAMPLE



STEP 3 ADD ACCESSORIES

POWER WINDOW DOORS

POWER WINDOW BOOKS		J-JEAI	GREW
Power Window Doors - Poly - Black	2884338	х	х
Polaris PULSE Wiring Harness - Crew Extension	2883231		Х
WINDSHIELD WIPER & WASHER SYSTEM		3-SEAT	CREW
Windshield Wiper & Washer System	2883974	x	х
Polaris PULSE Wiring Harness - Crew Extension	2883231		Х
AUDIO: VISOR AUDIO + REAR SPEAKERS		3-SEAT	CREW
300 Watt AM/FM, Bluetooth" Audio Visor with Four 16.5 cm Waterproof Speakers	2882888	х	х
Rear Overhead Speakers	2882876	х	х
Polaris PULSE Wiring Harness - Crew Extension	2883231		Х
AUDIO: DASH RADIO & VISOR SPEAKERS		3-SEAT	CREW
160 Watt, Waterproof AM/FM Bluetooth" Audio System	2882750	х	Х
300 Watt Overhead Audio Visor Speakers	2882891	х	Х
Polaris PULSE Wiring Harness - Crew Extension	2883231		Х
MULTI-FUNCTION DOME LIGHT		3-SEAT	CREW
Multi-Function Cab Light (Front) †	2882871	х	Х
Polaris PULSE Wiring Harness - Crew Extension	2883231		Х
[†] To add a Multi-Function Dome light for rear passengers	, add an additional 288	32871	

STEP 4 FINISHING TOUCH

XP 1000

CREW XP 1000 1000

CREW 1000

CONCEAL WIRING FOR A FINISHED, COMFORTABLE LOOK	3-SEAT	CREW
Premium Roof Liner	2882914	2883457



With Polaris PULSE it's easy to add RIGID® and Pro Armor lighting to your RANGER, all LED Light bars listed on P. 50-51 are Polaris PULSE ready, making installation that much easier.

POLARIS PULSE LIGHT BAR WIRING LOCATIONS

FRONT BUMPER // ROOF - FRONT MOUNTED
ROOF - REAR MOUNTED // *CREW ROOF - REAR MOUNTED
I'REQUIRES EXTENSION

1 LIGHT WITH 1 SWITCH

• Polaris PULSE Wiring Harness - 1 LED Light Bar • 2883230

2 LIGHTS WITH **1** SWITCH

- Polaris PULSE Wiring Harness 1 LED Light Bar 2883230
- · Y-Harness · 2879860

2 LIGHTS WITH 2 SWITCHES

- Polaris PULSE Wiring Harness 1 LED Light Bar 2883230
- Polaris PULSE Wiring Harness 1 LED Light Bar 2883230

EXTENSIONS FOR CREW

• Polaris PULSE Wiring Harness - 1 LED Light Bar - Crew Extension • 2883231

4			
		1	
	7		

- POLARIS PULSE UNDERHOOD BUS BAR 6 POSITION NEW 1000 DAILY
- If upgrading to more than three accessories attaching to the underhood PULSE location, replace 3-position Bus Bar with the Polaris PULSE Underhood Bus Bar - 6 Position
- » 2884183 CREW 1000 '20, 1000 '20

UNDER THE HOOD:

160 Watt, Waterproof AM/FM Bluetooth" Audio System

Plow Controller

Light Bars

Horn

26

WINCHES



PRO HEAVY DUTY SERIES **TOP-OF-THE-LINE FEATURES**



PRO HEAVY DUTY SERIES



I-IID HEAVY DUTY SERIES

NOT AVATI ARI F

ADD AUTO STOP UPGRADE » 2883454

> Works with 2882714 SYNTHETIC ROPE REQUIRED

WITH STEEL ROLLER FAIRLEAD

INTEGRATED WIRING, MOUNT, PREASSEMBLED

CUT STEEL GEARS & SEALED DRIVETRAIN

SEALED PERMANENT MAGNET MOTOR

HOOK WITH STRAP

I-IID HEAVY DUTY SERIES

WHETHER HARD AT WORK OR ON THE TRAILS, ADD A WINCH TO ...

- GET THE JOB DONE RIGHT
- GET YOU ON YOUR WAY FASTER
- BE PREPARED FOR UNEXPECTED SITUATIONS

WHY POLARIS?



TESTED 1,200+



OPERATES FULLY
SUBMERGED

UPGRADE YOUR CONTROLS HD OR PRO HD WINCHES



BUILT TO WITHSTAND -29°C TEMPERATURES



MILITARY TESTED & APPROVED

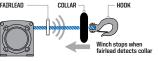
ALL POLARIS ENGINEERED **WINCHES COME WITH:**

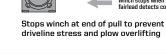
FEATURES



- 1. Set Dial to FREE SPOOL (N)
- 2. Set Dial to PULL (L) for Winch Mode
- 3. Set Dial to ROPE RECOVERY (H)










- · Lightweight & Easy to Handle
- · Superior Flexibility & Strength
- 15 m lona



WITH ALUMINUM FAIRLEAD







ADD WIRELESS REMOTE » 2883455 Works with 2882714



POWER CONTROLLER

· Control winch/plow hydraulics from shift knob

» 2883247 XP 1000 '18-20, CREW XP 1000 '19-20, CREW 1000 '20, 1000 '20 CONTROLS HYDRAULICS, DOES NOT CONTROL WINCH



REMOTE HANDLE » SOCKET

4017102 4013466



15 m range wireless remote interference-free operation



XP 1000 '18-20 CREW XP 1000 '19-20 1000 '20 CREW 1000 '20



2,722 kg

2882710

2882711

2,041 kg

2,041 kg

2882714

REPLACEMENT PART

2,041 kg

» 2879187

SYNTHETIC ROPE

» 2879188



PROTECTION



STANDARD BRUSHGUARDS

HD BRUSHGUARDS

PERFECT FOR: INCREASED PROTECTION AROUND LIGHTING AND FENDERS







- » FRONT 2882531 » REAR • 2882529
- Requires 2207941 with Ride Command XP 1000 '18-20, CREW XP 1000 '19-20, CREW 1000 '20, 1000 '20 FRONT BRUSHGUARD DOES NOT FIT HIGH LIFTER MODELS
- » RIDE COMMAND BUMPER ADAPTER: 2207941



- » FRONT 2884216 » REAR • 2884217
- XP 1000 '18-20, CREW XP 1000 '19-20, CREW 1000 '20, 1000 '20 FRONT BRUSHGUARD DOES NOT FIT HIGH LIFTER MODELS
- » OFF-ROAD JACK KIT: 2881201

ROCK GUARDS





ROCK GUARD WITH STEP

- Reliable, hard-working protection for edges of vehicle
- Integrated step with boot scraper helps keep interior clean
- Mounts directly to the frame, instead of underneath, for maximum ground clearance
- Steel construction with black e-coat and durable black powdercoated finish

» 3-SEAT • 2882530

» CREW • 2883398 XP 1000 '18-20, 1000 '20

CREW XP 1000 '19-20, CREW 1000 '20

FRONT BRUSHGUARD 1000 ONLY

- · Sturdy stamped steel and tube construction

· Increased protection over stock bumper

- Integrated mounting positions for plow and winch accessories
- » 2884123

CREW 1000 '20, 1000 '20 ONLY FITS CAMO OR IN-MOLD MODELS





HMW A-ARM GUARDS

- Strong, .64 cm thick, durable, lightweight HMW (high molecular weight) polyethylene construction helps protect against off-road impacts
- Molded specifically for the RANGER XP 1000 & 1000 front suspension for a sure fit and low-profile presence
- Easy bolt-on design with mounting hardware included
- » FRONT 2882784 XP 1000 '18-20, CREW XP 1000 '19-20, CREW 1000 '20, 1000 '20

» REAR • 2882787 XP 1000 '18-20, CREW XP 1000 '19-20, CREW 1000 '20, 1000 '20

REVOLUTIONIZING THE OFF-ROAD **EXPERIENCE**





WITH RIDE COMMAND

STEP 1 ADD HEAD UNIT

RIDE COMMAND

STEP 2 ADD MOUNT

2882872

XP 1000 '18-20 CREW 1000 XP '19-20 CREW 1000 '20

2884564 XP 1000 '19-20 CREW 1000 XP '19-20 WITH

MBQUART**I**°

STEP 3

UPGRADE AUDIO

A. OVERHEAD **VISOR SPEAKERS**

2882891

HARNESS REQUIRED

2882904 CREW MODELS REQUIRE ADDITIONAL 2883231 **B. REAR OVERHEAD SPEAKERS**

2882876

C. DOOR **SPEAKERS** OR

D. 25.4 cm MAXBOOST SUBWOOFER

NI=W

2884233 XP 1000 '19-20

CREW XP 1000 '19-20 WITH 900 WATT STATOR

OR

AUDIO DASH SPEAKERS

2883956

B. REAR OVERHEAD SPEAKERS

OR

C. DOOR **SPEAKERS**

D. 25.4 cm MAXBOOST **SUBWOOFER**

N=W

2884233

AUDIO DASH SPEAKERS INCLUDE BUILT-IN FOUR CHANNEL AMPLIFIER (40-WATTS) AND TWO OFF-ROAD GRADE 13.3 cm SPEAKERS

all conditions

battery voltage

XP 1000 '18-20, CREW XP 1000 '19-20, CREW 1000 '20, 1000 '20

RIDE COMMAND 7" DISPLAY

• 7" High Bright Touchscreen visible in

· Displays critical vehicle information

Media player with built in AM/FM tunes

• Enhanced Group Ride capability to

track and share your ride

for fuel level, coolant temp and

FALL AVAILABILITY

Dedicated shortcut buttons for quick

• Bluetooth" and USB smart phone

· Front camera support for better

• Includes Plow Mode on XP 1000

models (see P. 44 for details)

'18-20 and CREW XP 1000 '19-20

visibility on and off trail

access to features

PÜLSE

- Mount Ride Command seamlessly into the dash for perfect fit and finish
- · Comes with wiring harnesses needed
- Includes front camera

» 2882872


XP 1000 '19-20, CREW XP 1000 '19-20. CREW 1000 '20. » 2884564 XP 1000 '19-20, CREW XP 1000 '19-20 WITH 900 WATT FALL AVAILABILITY

PULSE

DOWNLOAD THE RIDE COMMAND **MOBILE APP**



MB Quart®, combined with Polaris, engineers Off-Road Grade Audio equipment that's proven to deliver the loudest, crispest sound in the harshest conditions. RANGER EXCELS, SO WILL YOUR AUDIO.



3-SEAT & CREW

Rain, snow, mud, heat, cold, dust-ANY PLACE YOUR





160 WATT, WATERPROOF AM/FM **BLUETOOTH** AUDIO SYSTEM

- All-in-one solution for giving your vehicle a performance-ready sound system
- USB input, Bluetooth® 4.0 compatible, Apple Control, AM/FM tune
- · Built-in four channel amplifier (40-watts x 4)
- · Two off-road grade 13.3 cm speakers with Titanium Dome Tweeters and Polypropylene Cones

» 2882750

XP 1000 '18-20, CREW XP 1000 '19-20, CREW 1000 '20, 1000 '20



USE AS IS OR ADD ADDITIONAL SPEAKERS



300 WATT AM/FM, BLUETOOTH AUDIO VISOR WITH FOUR 16.5 cm WATERPROOF SPEAKERS

- One-step solution for off-road audio
- USB input. Bluetooth® 4.0 compatible. Apple Control, AM/FM tuner
- 300-Watt four channel amplifier (75 watts x 4)

XP 1000 '18-20, CREW XP 1000 '19-20, CREW 1000 '20, 1000 '20



4 16.5 cm coaxial speakers with Titanium

Dome Tweeters and Polypropylene Cones

Audio outputs to drive additional speakers

· 4 Accessory knocks outs

· Polaris PULSE Electrical System

COMES WITH OVERHEAD VISOR SPEAKERS (AT RIGHT) USE AS IS OR ADD ADDITIONAL SPEAKERS

ADD SPEAKERS - MIX AND MATCH

Your RANGER is ready for work, but is it ready to entertain? From a simple two-speaker setup to a complete system - add speakers to BUILD IT YOUR WAY.



STANDARD WITH VISOR STEREO

300 WATT OVERHEAD AUDIO VISOR SPEAKERS

- Built-in 300-Watt amplifier (75-watt x 4 channels)
- Four 16.5 cm speakers located in the overhead
- · Waterproof system for reliable power and sound quality
- » 2882891

XP 1000 '18-20, CREW XP 1000 '19-20, CREW 1000 '20, 1000 '20

REAR OVERHEAD SPEAKERS B OVERHEAD SPEAKERS

- Two 16.5 cm rear roof mounted speakers with Titanium Dome Tweeters and Polypropylene Cones

 - Waterproof system for reliable power and sound quality
 - 2882876

XP 1000 '18-20, CREW XP 1000 '19-20, CREW 1000 '20, 1000 '20

C DOOR SPEAKERS

16.5 cm WATERPROOF **DOOR SPEAKERS**

- Two 16.5 cm waterproof speakers with Titanium Dome Tweeters and Polypropylene Cones
- Easy install on manual or power window doors

XP 1000 '18-20, CREW XP 1000 '19-20, CREW 1000 '20, 1000 '20



- Built-in 250-watt amplifier powering
- Fits RANGER XP 1000 with flip-up passenger seat
- » 2882890

XP 1000 '18-20, CREW XP 1000 '19-20

MAKE IT WORK

VISOR STEREO HEAD UNIT

VISOR SPEAKERS

POLARIS PULSE ROOF 6

- · Required with Visor Stereo (2882888)
- · Required to add Visor Speakers

XP 1000 '18-20, CREW XP 1000 '19-20, CREW 1000 '20, 1000 '20

CREW MODELS

CREW EXTENSION

- Required for all Crew models where Polaris PULSE Roof 6 Harness (2882904) is required.
- » 2883231

CREW XP 1000 '19-20, CREW 1000 '20

MAX BOOST 25.4 CM 250 WATT SUBWOOFER //// XP 1000 ONLY







WITH THE FLIP OF A LEVER, LOCK & RIDE PLUNGERS USE OUTWARD PRESSURE TO EXPAND FOR A SECURE FIT.







CARGO BED REAR WINCH #N#W

- · Assists lifting heavy objects like hay bales or big game up into rear cargo bed
- 136 kg winch mounts high on rear cab frame
- Equipped with 4.6 m of premium synthetic rope
- · A Polaris PULSE ready accessory

XP 1000 '18-20, CREW XP 1000 '19-20, CREW 1000 '20, 1000 '20



LOCK & RIDE FRONT BRUSHGUARD STORAGE RACK NINE

- Allows extra storage space in front of your vehicle
- · Accommodates a Polaris Northstar 28 L Cooler or similar sized items
- · Attaches and removes easily
- · Mounts to existing plow mounting points
- » 2883971

XP 1000 '18-20, CREW XP 1000 '19-20, CREW 1000 '20, 1000 '20



LOCK & RIDE TONNEAU COVER ///41//

- · Protects items stored in cargo bed from the elements
- · HDPE construction on steel sub-frame can support up to 45.4 kg on top of cover
- Molded storage area for Polaris Northstar 28 L Cooler
- · Convenient hinged middle panel for easy access
- Easy installation with Lock & Ride

XP 1000 '18-20, CREW XP 1000 '19-20, CREW 1000 '20, 1000 '20



TIP-DOWN HEADACHE RACK

- · Rack tips down for additional storage solutions with space below and multiple tie-down points
- \bullet Lightweight and heavy-duty rack protects the cab of your RANGER and lets you haul even more
- » 2881531

XP 1000 '17-20 CREW XP 1000 '17-20 CREW 1000 '20 1000 '20





BED EXTENDER/DIVIDER

- Extend or divide the cargo box
- Installs in any location in the box
- · Multiple tie-down points available to secure cargo

XP 1000 '18-20, CREW XP 1000 '19-20, CREW 1000 '20, 1000 '20

LOCK & RIDE

CARGOMAX SYSTEM

- · Comes standard with a support bar that ties the two sides together
- Designed to attach to the Lock & Ride Tip-Down Headache Rack
- for additional support and three-sided containment
- · Adjustable utility hooks provide more options for hanging tools, cords or gear

XP 1000 '17-20, CREW XP 1000 '17-20, CREW 1000 '20, 1000 '20



FRONT HOOD STORAGE RACK

- Front curve helps keep cargo in place when traveling
- · Provides additional protection
- Fully integrated pivots to gain under-hood access
- Requires Bumper Adapter 2207941 with Ride Command

XP 1000 '18-20, CREW XP 1000 '19-20, CREW 1000 '20, 1000 '20

75+ COMBINATIONS TO MAKE IT YOUR OWN

With a full line of Lock & Ride accessories, you can haul more and do more. Use the chart below to see what combinations work together.

STORAGE MATRIX XP 1000/ 1000 570 FULL-SIZE	Lock & RIDE Tip-Down Headache Rack	Lock & RIDE CargoMax System	Lock & RIDE Bed Extender/Divider	Lock & PIDE Storage Box	LOCK & RIDE Bed Rails	LOCK & RIDE TOOI Rack	LOCK & RIDE Wire Spooler	Lock & Pide Chainsaw Mount	LCCK & RIDE 60 Gallon Boomless Utility Sprayer	Cargo Bed Rear winch (1) 11/1	COCK & RIDE Front Brushguard Storage Rack (NEW)	Tonneau Cover ANAW	Cargo Bed Mat
	2881531	2882177	2882752	2883279	2881532	2881533	2882157	2879354	2879799	2884215	2883971	2884218	2882751
LOCK & RIDE Tip-Down Headache Rack 2881531		/	V	V	/		V	V	V		V		V
LOCK & RIDE CargoMax System 2882177	/			2							/		V
LOCK & RIDE Bed Extender/ 2882752	V			/		/	V	/		/	/		V
LOCK & RIDE Storage Box 2883279	V	1	V		1	/	V	/		/	/		'
LOCK & RIDE Bed Rails 2881532	/			/		/				/	/		V
LOCK & PIDE Tool Rack 2881533			V	/	✓ 3		/	/		/	V		'
LOCK & PIDE Wire Spooler 2882157	/		/	/		/		>	>	/	/		/
LOCK & PIDE Chainsaw Mount 2879354	/		/	/		~	/		/	/	/		/
LOCK & PIDE 60 Gallon Boomless 2879799 Utility Sprayer	/						/	/		/	/		/
Cargo Bed Rear Winch NEW 2884215			V	/	~	~	/	/	/		/		
LOCK & PIDE Front Brushguard Storage Rack 2883971	/	~	/	/	~	~	/	/	/	/		/	/
Tonneau Cover 2884218											V		/
Cargo Bed Mat 2882751	/	~	V	/	~	~	~	/	/	/	V	/	

¹ Storage box at front of cargo box if not used with Tip-down Headache Rack 💎 Storage box at front of cargo box 🧪 ³ Tool Rack at front of cargo box

LOCK & RIDE QUICKSTRAP

- The quickest and most secure
- Sold as a pair
- » 2882187 ALL COOLERS, RANGER CARGO BOXES

LOCK & RIDE D-RINGS

- The most versatile Lock & Ride accessory add as many as you need to secure your cargo with bungee cords or straps
- » 2881545
- ALL RANGER CARGO BOXES

3.8 cm x 4.6 m 2495 kg RATCHET STRAP

- Heavy duty webbing
- · 2,495 kg Maximum Load /
- 2 Pack
- » 2884031

5.1 cm x 6.1 m 4536 kg RATCHET STRAP

- Heavy duty webbing
- 4,536 kg Maximum Load / 1,497 kg Working Load
- Floating D-Rings & Double J-Hooks
- » 2884032

3-SEAT & CREW

1000 FAMILY

3-SEAT & CREW

LOCK & RIDE

CHAINSAW MOUNT

• Can be secured to the outside of the bed wall so your chainsaw is within reach at all times

» 2879354

XP 1000 '17-20, CREW XP 1000 '17-20, CREW 1000 '20, 1000 '20



LOCK & RIDE

227 L BOOMLESS UTILIT SPRAYER XP1000 ONLY

» 2879799

XP 1000 '17-18, CREW XP 1000 '17-18



BED ESSENTIALS

FIRE EXTINGUISHER HOLDER

- Only holds a 8.3 cm diameter extinguisher
- Quick release strap allows for easy use
- » 2882158
- XP 1000 '17-20, CREW XP 1000 '17-20, CREW 1000 '20, 1000 '20



RIDE & REPAIR ESSENTIALS KIT

» 2881207 ALL RANGER MODELS



ELECTRONIC CARGO BOX LIFT NINE

XP 1000 '18-20, CREW XP 1000 '19-20.



CARGO BED MAT

- Non-slip surface to better secure loads and keep cargo bed clean
- » 2882751

XP 1000 '18-20, CREW XP 1000 '19-20,



TOW & HAUL



TRAILER BALLS

- » 5 cm WITH 1.9 cm SHANK 2877603
- » 4.8 cm WITH 1.9 cm SHANK



5 cm BALL MOUNT

» 5 cm RECEIVER 2875320



3:1 HITCHES

2830523 » 4.8 cm REPLACEMENT BALL

ALL RANGER MODELS

2830524



FRONT MOUNT RECEIVER HITCH

- Standard 5 cm receiver mount bolts directly to the frame
- UTV attachment works with Polaris bumpers
- Rated at 45.4 kg tongue weight and 453.6 kg towing
- » 2882782

XP 1000 '18-20, CREW XP 1000 '19-20, CREW 1000 '20, 1000 '20



TASK-SPECIFIC TOOLS



LOCK & RIDE TOOL RACK

• Attach on the inside or outside of the cargo bed

» 2881533

XP 1000 '17-20, CREW XP 1000 '17-20, CREW 1000 '20, 1000 '20



LOCK & RIDE SPARE TIRE CARRIER KP 1000 ONLY

· Be ready for an unexpected flat with a spare that's conveniently along for the ride

» 2881529

XP 1000 '17-20, CREW XP 1000 '17-20, CREW 1000 '20, 1000 '20

ORGANIZE & PROTECT



LOCK & RIDE STORAGE BOX

- · Enough room to store all the tools you need to get the job done
- Internal organizational dividers keep gear from rolling around
- · Easily detaches from vehicle
- » 2883279

XP 1000 '17-20, CREW XP 1000 '17-20, CREW 1000 '20, 1000 '20

DO MORE

COOLERS SEE P. 40







COLD WEATHER

SEE P. 44



LIGHTING SEE P. 50



GRIZZLY TESTED. POLARIS APPROVED. This cooler is IGBC-approved, meaning it withstands the power expended by a typical grizzly bear if it was trying to get inside. Seriously, there are experts who know what a grizzly is capable of doing, and they certify our coolers can take it.

28, 57 & 99 LITER FEATURES

* P*LARIS

NORTHSTAR







POLARIS NORTHSTAR COOLERS CAN SURVIVE JUST ABOUT ANYTHING -FROM EXTREME HEAT TO A NASTY TUMBLE OFF A VEHICLE.



99 LITER

» GRAPHITE • 2883426 » DESERT • 2883392



57 LITER





28 LITER » GRAPHITE • 2883424

» DESERT • 2881315



14 LITER

» GRAPHITE • 2883968



19 LITER SOFTSIDE

» GRAPHITE • 2883390

ESSENTIAL ACCESSORIES SO YOUR COOLER WORKS AS HARD AS YOU DO

COOLER ACCESSORIES		99 LITER	57 LITER	28 LITER	DON'T FORGET THESE ACCESSORIES		
WIRE	E BASKET	2883648	2882185	2882438	Q makes		
DIVII Doubles cutting	I DERS 25 as 9 board	2883468 COMES WITH ONE DIVIDER 1 way to partition	2882184 COMES WITH TWO DIVIDERS 2 ways to partition	2882186 COMES WITH ONE DIVIDER 1 way to partition	TUMBLERS * 887 mL · 2883394 * 591 mL · 2883393	LOCIK & RIDE QUICKSTRAP » 2882187 ALL COOLERS AND POLARIS RANGER CARGO BOXES	BOTTLE OPENER » 2882183 ALL COOLERS
SEAT	r cushion	NOT AVAILABLE	2882179	2882507		KANGER CARGO BOXES	
WHEE	ELS	2883967	2882180	NOT AVAILABLE			



KOLPIN RHINO GRIPS® IDEAL FOR

KOLPIN RHINO GRIP® PRO

ALL RANGER MODELS (EXCEPT 150)



KOLPIN RATCHETING RHINO GRIP®

ALL RANGER MODELS (EXCEPT 150)



KOLPIN RHINO GRIP® XL DOUBLE

» 2884108

ALL RANGER MODELS (EXCEPT 150)



KOLPIN RHINO GRIP® XL

» 2881574

ALL RANGER MODELS (EXCEPT 150)

KOLPIN RHINO GRIP® PRO REPLACEMENT RUBBER STRAPS

» 2884109

RHINO GRIP® PRO

KOLPIN RHINO GRIP® XL REPLACEMENT RUBBER STRAPS

» 2881621

RHINO GRIP® XL



THANKS TO OUR PARTNERS. We would like to thank our partners Browning® and Mathews® for helping to deliver a successful and safe

off-road experience when out in the field.



KOLPIN STRONGHOLD GUN BOOT® XL

LIVE THE LIFE YOU LOVE.

Polaris is proud to partner with Kolpin® Outdoors, an industry leader in off-road accessories and the

premier name in gun boots and mounts. If you need to secure a firearm or a pop-up blind while riding,

STEP 2 CHOOSE YOUR BOOTS

IDEAL FOR SECURE TRANSPORT OF SCOPED RIFLES AND SHOTGUNS

- 132 L x 9.5 W x 26.7 cm H
- » 2882430

OUTDOORS

PROTECT THE GEAR YOU NEED

KOLPIN STRONGHOLD® SYSTEM

simply attach the auto-latch mount and choose your case.

STEP 1 CHOOSE YOUR MOUNT

LOCK & RIDE KOLPIN

Provides a quick and secure attachment point

» DOUBLE BOOT MOUNT • 2883970 » SINGLE BOOT MOUNT • 2884106

STRONGHOLD' AUTO-LATCH DOUBLE BOOT MOUNT

(2883970 or 2884106)

KOLPIN STRONGHOLD GUN BOOT® L

- 132 x 12 x 23.5 cm H
- » 2882426
- (2883970 or 2884106)
- KOLPIN STRONGHOLD® ICE AUGER / POP-UP **BLIND BOOT**
- 116.8 L x 31.8 cm W
- » 2882427
- (2883970 or 2884106)
- KOLPIN STRONGHOLD **ICE ROD BOOT**
- 99 x 47 x 15.2 cm H
- » 2882428
- (2883970 or 2884106)

CARGO BED REAR WINCH NEW

SECURELY PROTECT THE ESSENTIALS

WHEN ON THE TRAIL.

- Assists lifting heavy objects like hay bales or big game
- 136 kg winch mounts high on rear cab frame
- Equipped with 4.6 m of premium synthetic rope
- A Polaris PULSE ready accessory
- XP 1000 '18-20, CREW XP 1000 '19-20, CREW 1000 '20, 1000 '20

LOCK & RIDE GUN RACK 6

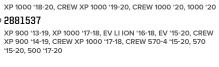
- · Adjustable to store guns at an angle or vertical (shown at angle)
- · Holds 6 rifles or shotguns securely with soft rubber v-arips
- · Stock is secured in place with a soft molded rubber inlay along the bottom of the rack
- · Rack can be adjusted into 3 positions based
- » 2882159

XP 900 '13-19, XP 1000 '17-20, CREW XP 900 '14-19, CREW XP 1000 '17-20. CREW 570 FULL-SIZE '18-20. CREW 1000 '20, 570 FULL-SIZE '17-20, 1000 '20



IN-CAB GUN MOUNT

- Gives you instant gun access in the field
- Mounts securely to the floor and adjusts up to 45° forward
- · Robust, molded gun butt holder at base
- · Quick-release barrel straps
- Easily removable
- Accommodates scope-equipped rifles
- » 2883263
- XP 900 '13-19. XP 1000 '17-18. EV LI ION '16-18. EV '15-20. CREW



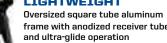


POLARIS PURSUIT CAMO SxS FIELD COVER

- Full-coverage camo print cover hides your
- Lightweight material protects your RANGER
- » 2882160

ALL 3-SEAT & 2-SEAT RANGER MODELS

Never transport a loaded firearm. Verify firearm is unloaded prior to mounting. Please refer to local laws and regulations regarding the requirements for the legal transport of firearms.





GET READY FOR WINTER

with plows and tracks. See P. 46 for plow details.

INTRODUCING **POLARIS PLOW MODE**

COLD WEATHER

SEE

P. 32

EXCLUSIVE TO RANGER XP 1000 RIDE COMMAND FOR 2020

RIDE COMMAND 7" DISPLAY NEW

XP 1000 '18-20, CREW XP 1000 '19-20,

PLOW MODE FUNCTIONALITY DOES NOT CONTROL HYDRAULIC LIFT AND ANGLE



NEW



PLOW IS AUTOMATICALLY LOWERED WHEN SHIFTING INTO LOW



PLOW IS AUTOMATICALLY RAISED WHEN SHIFTING INTO REVERSE



Polaris Exclusive optimized hub geometry that minimizes feedback

BACK DRAG MODE ALLOWS FOR PULLING SNOW AWAY FROM BUILDINGS

PROSPECTOR PRO® TRACK MOUNTS

- $\boldsymbol{\cdot}$ Install this track system mounting hardware in place of tires and wheels. Tracks sold separately

XP 1000 '18-20, CREW XP 1000 '19-20, CREW 1000 '20, 1000 '20 DOES NOT FIT HIGH LIFTER MODELS

- » 2880071
- CREW 570-4 '15-20, 570 '14-20, 500 '17-20

XP 900 '13-19, XP 1000 '17, CREW XP 900 '14-19,

PROSPECTOR PRO® TRACK

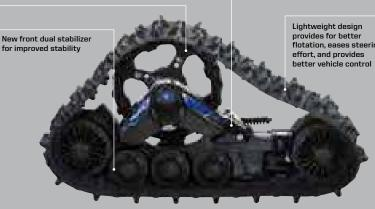
XP 900 '18-19, XP 1000 '18-20, CREW XP 900 '18-19, CREW XP 1000 '18-20, CREW 1000 '20, 1000 '20 DOES NOT FIT HIGH LIFTER MODELS

XP 900 '13-18, XP 1000 '17, EV '14, CREW XP 900 '14, CREW 570-4 '14-20, 570 '14-20, 500 '17-2

If using Glacier® Pro Plow System with tracks, Track Plow Extension is required (2889267)

POLARIS-SPECIFIC GEARING PROVIDES 1:1 RATIO TO:

- · Minimize track slip, providing better climbing
- · Improve top speed over prior models by
- Reduce operating RPM for a quieter ride
- · Improve driveline durability, which allows vehicle to run at a lower RPM, decreasing engine wear



For year-round use, Polaris recommends the use of Intake Update Kit (2880673) on any Ranger XP 900 '13-19, RANGER XP 1000 '17, RANGER XP 900/1000 CREW 14-18 with tracks installed. To keep intake system working optimally, this kit pre-filters out fine snow and dust.

FEATURES

- · Fits 1-2 people
- · 2.46 square meter
- · Set up dimensions: 170.2 L x 151.1 W x 199.4 H cm
- · Cover included
- · 2 top sealable vents
- · Front entry door with dual coil zippers
- · 2 sewn-in TPU crack resistant windows
- · Insulated corners for complete coverage
- Interior draft skirt with extra-long perimeter



XP 1000 '17-20. CREW XP 1000 '17-20, CREW 1000 '20,



XP 900 '13-19. CREW XP 900 '15-19



LOCK & RIDE **Polaris XT Pro Lodge** by **Otter**

» 2882199

CREW 570 FULL-SIZE '18-20.

VEHICLE WITH TRACKS WILL REDUCE SITTING SPACE IN HOUSE SLIGHTLY









Easy On & Off















OUTER SHELL Provides outstanding wind and light blocking capabilities

INNER LINING

The full thermal guilted inner shell provides higher lofting while locking in heat and virtually



frame with anodized receiver tubes





"The full-thermal Otter" Ice House from Polaris sets up in minutes, is spacious enough for two anglers to fish in comfort and stows quickly on the back of your RANGER. It is the premium shelter solution for ice anglers that rely on their Polaris RANGER for mobility out on the ice."

James Holst, InDepth Outdoors

Otter* is a registered trademark of Otter Outdoors, LLC

HYDRAULIC CONTROL FOR EXTREME SNOW

REMOVAL A robust frame and tough blades, combined with the option to add hydraulic controls, allow your Glacier®

Thanks to Lock & Ride

plow frame, giving you the

easiest attachment.

PLOW MARKER PLOW LINK

2880268

Helps driver monitor » 2204974

»Choice of

poly or steel

» 2872726

HYDRAULIC CONTROL FOR EXTREME

*GLACIER RB

PLOW SYSTEM

A robust frame and tough blades, combined with a convenient hydraulic angle system, allow your Glacier® Pro HD to move serious snow while you remain comfortal

Thanks to Lock & Ride technology, the Pro HD comes standard with a convenient kickstand attachment to the plow frame, giving you the easiest attachm

3-SEAT & CREW GLACIER® PRO HD »183 cm Blades »Choice of poly or steel »Hydraulic lift & angle system option



STEP 1 SELECT A MOUNT		STEP 2 SELECT A FRAME	STEP 3 SELECT PLOW CONFIGURATION	STEP 4 SELECT A BLADE	
MODELS	MOUNT	FRAME	HYDRAULICS	WINCHES	BLADES
XP 1000 '18-20 CREW XP 1000 '19-20 1000 '20	Not Required Integrated into	2883255 Track Extension	Hydraulic Lift System 2883410	Polaris PRO HD 2,722 kg Winch 2882710	183 cm Poly 2879317
CREW 1000 '20	Factory Bumper	2879871	Hydraulic Angle System 2883409	Polaris PRO HD 2,041 kg Winch 2882711	183 cm Steel 2879874
		Replacement T Shear Pin 2204829	Power Controller Required for hydraulic components 2883247	Power Controller Winch Adapter 2884159	
XP 900 '13-19 CREW XP 900 '13-19	2879106	Glacier® PRO HD Kickstand System 2207382	Hydraulic Lift System 2879220	Polaris PRO HD 2,722 kg Winch 2882237	183 cm Poly 2879317
			Hydraulic Angle System 2879224	Polaris PRO HD 2,041 kg Winch 2882236	183 cm Steel 2879874
			Power Controller Required for hydraulic components 2879227		

SELECT **ACCESSORIES**

PLOW BLADE SNOW DEFLECTOR

» 183 cm • 2858541

» 168 cm • 2879866

» 152 cm • 2871808

HEAVY DUTY SNOW PLOW DEFLECTOR

» 183 cm • 2884160

QUICK RELEASE SKID SHOES

· Hardened steel for

industrial strength » PRO HD • 2205071 COIL SPRING SPACER

· Keep the front end of the vehicle up and improve ride quality when using a plow on strut or A-arm vehicles

» 2872655

168 cm STEEL BLADE Best for big jobs year after year 168 cm POLY BLADE

	STEP 1 SELECT A MOUNT	STEP 2 SELECT A FRAME	STEP 3 SELECT PLOW CONFIGURATION		STEP 4 SELECT A BLADE
MODELS	MOUNT	FRAME	HYDRAULICS	WINCH	BLADES
570 FULL-SIZE '16-20 CREW 570 FULL-SIZE '16-20	2880261	2880260 Track Extension 2880267 Replacement Shear Pin 2205527	Hydraulic Angle System 2880266 Power Controller Required for hydraulic components 2879227	Polaris PRO HD 2,041 kg Winch 2882238	183 cm Steel 2880270 168 cm Poly 2880269 168 cm Steel 2880268
570/500/ETX '10-20 CREW 570 '10-20 LI-ION EV & EV '15-20	2880261		Hydraulic Angle System 2880266 Power Controller Required for hydraulic components 2879227	Polaris PRO HD 2,041 kg Winch 2882238	183 cm Steel 2880270 168 cm Poly 2880269 168 cm Steel

GLACIER® PRO HD »183 cm OR 168 cm Blades

WEAR BARS

2-SEAT & CREW

570 FULL-SIZE & CREW

 Protect your plow » 183 cm • 2204976 blade and minimize wear on the actual blade by installing

» 168 cm • 2879867 » HD 168 cm • 2879868

» 152 cm • 2871806

plow blade position

Sold in pairs

*GLACIER HD PLOW SYSTEM


MAKE QUICK WORK OF

THE SMALLER JOBS

a major snowfall can be the highlight of your week. With a robust frame, beefy poly and steel blade options, convenient Lock & Ride mounting and dismounting and amazing value, Glacier® HD is a great choice in the dead of winter.

3-SEAT & CREW GLACIER® HD »183 cm OR 168 cm Blades »Choice of poly or steel »Manual angle system standard







BLADE MATERIAL

Durable poly and steel blades are designed to push more. Choose a steel blade for longevity and increased rigidity or a lightweight non-stick, poly blade that's easier on plowing surfaces.

	STEP 1 SELECT A MOUNT	STEP 2 SELECT A FRAME	STEP 3 SELECT A LIFT METHOD	STEP 4 SELECT A BLADE
MODELS	MOUNT	FRAME	WINCHES	BLADES
XP 1000 '18-20 CREW XP 1000 '19-20	Not Required Integrated into	2882927	Polaris HD 2,041 kg Winch 2882714	183 cm Steel 2880270
1000 '20 CREW 1000 '20	Factory Brushguard	Replacement Shear Pin		168 cm Poly 2880269
		2205527		168 cm Steel 2880268
XP 900 '13-19 CREW XP 900 '13-19	2879106		Polaris HD 2,041 kg Winch 2881667	183 cm Steel 2880270
				168 cm Poly 2880269
				168 cm Steel 2880268

SELECT ACCESSORIES

WEAR BARS

 Protect your plow blade » 183 cm • 2204976 and minimize wear on the actual blade by installing Wear Bars

» 168 cm • 2879867

» 152 cm • 2871806

» HD 183 cm • 2879875 » HD 168 cm • 2879868

PLOW BLADE SNOW DEFLECTOR

» 183 cm • 2858541 » 168 cm • 2879866

» 152 cm • 2871808

HEAVY DUTY SNOW PLOW DEFLECTOR NEW

» 183 cm • 2884160

2-SEAT & CREW 570 FULL-SIZE & CREW

GLACIER® HD

»168 cm Blades »Choice of poly or steel











	SELECT A MOUNT	SELECT A FRAME	SELECT A LIFT METHOD	SELECT A BLADE
MODELS	MOUNT	FRAME	WINCHES	BLADES
570 FULL-SIZE '16-20 CREW 570 FULL-SIZE '16-20	2879105	2882927 Replacement Shear Pin 2205527	Polaris HD 1,588 kg Winch 2881669	168 cm Poly 2880269 168 cm Steel 2880268
570/500/ETX '10-20 CREW 570 '10-20 LI-ION EV & EV '15-20	2879105		Polaris HD 1,588 kg Winch 2881669	168 cm Poly 2880269 168 cm Steel 2880268

COIL SPRING SPACER

 Keep the front end of the vehicle up and improve ride quality when using a plow on strut or A-arm vehicles

» 2872655

QUICK RELEASE SKID SHOES

- · Helps prevent blade wear
- · Hardened steel for industrial strength
- » PRO HD 2205071

PLOW MARKER

- · Helps driver monitor plow blade position
- · Sold in pairs
- » 2872726

GLACIER® PLOW LINK

POLARIS ENGINEERED™ ADVANTAGES

MOUNTS PERFECTLY

Designed for your Polaris Engineered bumper, roof or other mounting point.

MAX PERFORMANCE

Validated to work as hard as your machine does.

DOESN'T OVERTAX

Trust it to work when you need it to.



ADVANCED TECH

RIGID® lights are driven by Aluminum PCB Smart Boards™, 6063-T5 aircraft aluminum extruded housings and Tiger Drylac® UV protection polyester powdercoating.

EXCLUSIVE OPTICS

RIGID® lights feature impactresistant polycarbonate lenses for a 100% water/dustproof seal.

LIGHT BAR TYPES



SR-SERIES PRO

Sleek, powerful, low-profile (under 5 cm tall). Lights extreme distances with low energy usage. Available in 25 cm & 81 cm

D-SERIES PRO

Compact to fit almost anywhere with high output and low energy usage. Available in Driving, Flood & Spot

RUGGED CONSTRUCTION

Pro Armor lights are designed to be big and beefy with an aggressive style all their own, and housed in IP67 marinegrade rated UV polyester powder coating.

MASSIVELY BRIGHT

Pro Armor builds bright lights designed for any riding experience. All that power is directed through heat dissipating aluminum for streamlined heat management.



DUAL-ROW LED LIGHT BARS

The most spread and farthest illumination downrange. Easy to mount.

Available in Cube, 25 cm, 50 cm 8 76 cm



SINGLE-ROW LED LIGHT BARS

Powerful, compact, low-profile light bars with sleek look.

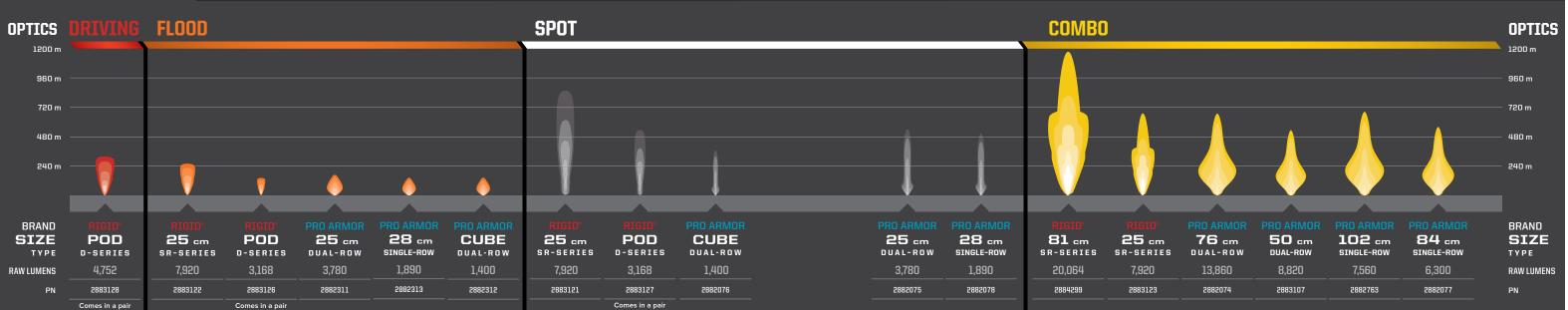
Available in 28 cm, 84 cm & 102 cm



CUBE LED LIGHTS

Small size allows mounting in strategic locations for added lighting. Available in Flood & Spot

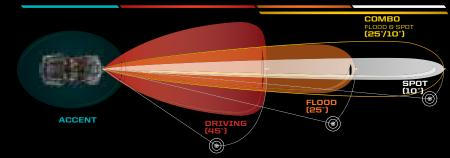
LIGHT BAR OPTIONS



BUILD YOUR VISION

Consider the Optics, Angle & how you will use your vehicle to choose the right light or set of lights.

OPTICS Light angle	ACCENT	DRIVING (45°)	FLOOD (25°)	SPOT (10°)	COMBO (25*/10*)
DRIVING SPEED	All	Slow	Medium	Fast	Medium to fast
BEAM	Diffused glow	Extra-wide	Wide/Shorter	Concentrated/Long	Inner spot & outer flood
RECOMMENDED MOUNTING	Low/Wheel well	All points	Low 8/or rear	High points	All points
TERRAIN & RIDING STYLE	Added style & personalization in any terrain	All riding & utility	Wide-open terrain or trails & utility	Trail & tight conditions	All riding & utility



ADD A HARNESS TO MOUNT YOUR LIGHTS

	LIGHT BAR SET-UPS							
MODEL	1 LIGHT IN 1 LOCATION ON 1 SWITCH	2 LIGHTS IN 2 LOCATIONS ON 1 SWITCH	2 LIGHTS IN 2 LOCATIONS ON 2 SWITCHES					
2014-2020 ALL MODELS EXCEPT XP 1000 '18-20, CREW XP 1000 '19-20, 1000 '20 & CREW 1000 '20	A Requires Battery Connection Cable LIGHT BAR HARNESS 2882209	A Requires Battery Connection Cable LIGHT BAR HARNESS 2882209 Y-HARNESS 2879860	A Requires Battery Connection Cable LIGHT BAR HARNESS (x2) 2882209					
XP 1000 '18-20, CREW XP 1000 '19-20, 1000 '20 & CREW 1000 '20	SEE PAGE 27 FOR PAGE 25 FOR PA							

IF INSTALLING REAR FACING LIGHT ON CREW MODELS, USE 2883854

1 LED LIGHT BAR WIRING HARNESS -**REAR FACING CREW EXTENSION**

CREW XP 1000 '19-20, CREW 1000 '20

A BATTERY CONNECTION CABLES

3-SEAL & CREW	
» 3-SEAT • 2879388	» a
XP 900 '13-19, XP 1000 '17-18	
» CREW • 2879685	» [
CREW XP 900 '14-19, CREW XP 1000 '17-18	Ę

2-SEAT • 2879990 570 '15-20, 500 '17-20 CREW • 2880929 CREW 570-4 '15-20, 570 '15-20,

2-SEAT & CREW

ADD A BEACON **LIGHT FOR 360°** ILLUMINATION

P. 25

KNOW YOUR TERRAIN









Each wheel and tire Pro Armor designs for off-road vehicles performs perfectly in the intended environment for its intended use. Developed, tested, and produced in partnership so you can tackle the terrain ahead with Polaris.

TRIPLE-BELTED SIDEWALLS

- · Sidewalls are the most vulnerable puncture area of any off-road tire
- Pro Armor makes tires with extra protection exactly where it's needed most - the sidewall

BORLO-PL

- · Pro Armor builds the toughest tires
- · Higher ply ratings mean added protection

INNOVATION

DUAL DUROMETER LUGS (Crawler XG & Attack 2.0)

- · Firm durometer rubber on base of lug for stability
- · Soft durometer rubber on top of lug for sticky grip

DUAL COMPOUND TREAD (Dual-Threat)

- · Firm durometer rubber on center of tread for long wear life
- · Soft durometer rubber on shoulders of tread for superior grip

km RATED

Pile on the kilometers with Pro Armor tires. Every tire is designed and constructed with longevity in mind. With ratings of 4,828

kilometers and beyond, you are assured long life and performance.

KNOW YOUR TIRES

DIMENSIONS 28" × 9" R14

TREAD DEPTH A deeper tread means more grip in all conditions

WEIGHT for improved vehicle puncture-resistance

PROARMOR.

SIDEWALL BELTS Increase your resistance to

TIRE: CRAWLER XG

WHEEL: HALO ACCENT

Tires with higher handle more weight sidewall punctures

THE RIGHT

FOR WORK. Pro Armor Utility Tires are built to provide exactly what you need for your application. Need a high-kilometer work horse? We've got it. Need a turf-friendly tire with low-impact? We've got those too. Looking for the most extreme puncture resistance? Check.



- BOB S., BARRON, WISCONSIN

PRO ARMOR **HARVESTER** THAIL THAIL



PRO ARMOR **PRESERVE** CK OF TRAIL



PRO ARMOR XD-K XX 企 繁 SNOW



UTILITY FEATURE	HARVESTER	PRESERVE	XD-K
8,047 Kilometer Rated Long life and performance	X	X	
10-Ply Rated Higher ply ratings means added protection	X	X	X
Low Impact Tread Easy on soil		X	
Heavy Duty Tread Aggressive tread pattern for all day work on farms or ranches	X		X
Turf-Friendly Easy on grass and farm yard	X	X	
Aramid Fiber Belt 5x times stronger than steel and lighter			X
Wide Range of Sizes For exactly how you want to use your machine	28", 27", 26"	27", 26"	26"

• Industry leading anti-puncture side walls • Purpose-built, long lasting tread patterns





PRO ARMOR HARVESTER

- · All-around work horse with tread life of 8047 km
- Tread pattern designed to withstand anything from the farmyard to the pastures and the trail
- · With 10-ply, it can carry the load day in and day out

		TREAD DEPTH	TIRE WEIGHT	PLY RATING	SIDEWALL BELTS	LOAD RATING
28" × 10" R14 5416347	FRONT/ REAR	16mm	15 kg	-	3	630 kg
27" × 10" R14 5415965	FRONT/ REAR		15 kg			599 kg
26" × 8" R12 5416396	FRONT		11 kg	10		388 kg
26" × 10" R12 5415966	REAR		15 kg			615 kg
5415966		l				





PRO ARMOR PRESERVE

- Turf-friendly for areas where low-impact from tire tread is needed
- · Rounded profile and special tread pattern to limit footprint

		TREAD DEPTH	TIRE WEIGHT	PLY RATING	SIDEWALL BELTS	LOAD RATING
27" × 10" R14 5416348	FRONT/ REAR		13 kg			630 kg
26" × 8" R12 5416403	FRONT	16mm	11 kg	10	3	388 kg
26" × 10" R12 5416402	REAR		13 kg			630 kg





PRO ARMOR XD-K

- 26" Aramid fiber-belted tire to tackle any terrain
- · Unique full-face tread design
- · Harder durometer lugs promotes extended wear, increasing tire life

		TREAD DEPTH	TIRE WEIGHT	PLY RATING	SIDEWALL BELTS	LOAD RATING
26" × 9" R12 5415756	FRONT	31.7mm	13 kg		3/1 388 kg Aramid Fiber Belt 499 kg	388 kg
26" × 11" R12 5415757	REAR		15 kg	10		499 kg



BACKCOUNTRY/TRAIL



PRO ARMOR DUAL-THREAT

- · Dual-compound technology and radial construction offer performance in all terrains
- Softer durometer rubber on outer edge for overall superior grip and feel
- · Harder durometer rubber in the middle for increased traction during acceleration

		TREAD DEPTH	TIRE WEIGHT	PLY RATING	SIDEWALL BELTS	LOAD RATIN
26" × 9" R14 5416340	FRONT	16mm	12 kg			413 k
26" * 11" R14 5416341	REAR		14 kg	10	a	503 k
29" × 9" R14 5416342	FRONT	10mm	14 kg	10	3	503 k
29" × 11" R14 5416343	REAR		16 kg			599 k





= MORE GRIP + LONGER LIFE

> Firmer Durometer Rubber = Longer Life.

> Softer Durometer Rubber = More Grip.



• Tighter Tread Pattern =

TRAIL DESERT SNOW

PRO ARMOR ATTACK 2.0

- Engineered for excellent hard-pack performance
- Dual-compound technology and radial construction offer performance in all terrains.
- · Tight tread pattern for quieter ride

		TREAD DEPTH	TIRE WEIGHT	PLY RATING	SIDEWALL BELTS	LOAD RATING
28" × 10" R15 5416344	FRONT/ REAR	25mm	15 kg	10	3	503 kg



PRO ARMOR ATTACK

- The best all-purpose tire for all-season traction in any terrain
- Unique, full-face tread design

TRAIL DESERT SNOW

- · Harder durometer lugs promote extended wear, increasing tire life
- · Wider spaced lugs provide more grip in softer terrain

		TREAD DEPTH	TIRE WEIGHT	PLY RATING	SIDEWALL BELTS	LOAD RATING
26" × 9" R14 5415613	FRONT		13 kg	_		413 kg
26" × 11" R14 5415614	REAR	23mm	15 kg	8	3	599 kg





Flexible "grippy" tread Aggressive side bite

FRONT / REAR

PRO ARMOR CRAWLER XR

- · Wanna race? This tire grips it all, from the trail to the rocks
- · Square block profile for even surface contact
- A tougher durometer than the XG to take on the toughest the trail has to offer

1771	28" × 10" R1
	5415536

PLY STDEWALL 517 kg



PRO ARMOR CRAWLER XG

- · Big or small, these tires crawl them all
- A soft, sticky compound makes this tire ideal for both rock crawling and desert running
- · 8-ply, triple-belted ballistic sidewalls resist punctures

28" × 1	150	" F
5416346		
	15"	"

MUD

PLY SIDEWALL RATING BELTS





FRONT / REAR

PRO ARMOR MUD XC

- · Designed for the perfect mud-trail crossover for a smooth ride on the trail and aggressive traction in the mud
- Dual-compound technology with harder durometer lugs promote extended wear, increasing tire life
- 10-ply construction, means added protection in the toughest terrain

		TREAD DEPTH	TIRE WEIGHT	PLY RATING	SIDEWALL BELTS	LOAD RATING
27" × 9" R14 5416947	FRONT	20	15 kg			599 kg
27" × 11" R14 5416948	REAR	30mm	18 kg	10	3	531 kg

FRONT / REAR

DUAL-DUROMETER

With its taller lug height and dual-durometer construction.

this tire has the perfect balance between high-speed performance, durability and flex in order to grip slick rock.





Extra deep treads



WHEELS

















AMPLIFY O

FRONT WEIGHT: 5.9 kg | LOAD RATING: 408 kg | OFFSET: +4 WEIGHT: 6.4 kg | LOAD RATING: 590 kg | OFFSET: -9

ACCENT: FRONT 14"×7" 1522956-266 RFAR 14"×8" 1522957-266 MATTE BLACK: FRONT 14"×7" 1522956-458 14"×8" 1522957-458

BUCKLE O

FRONT WEIGHT: 5.8 kg | LOAD RATING: 408 kg | OFFSET: +4 WEIGHT: 6.1 kg | LOAD RATING: 590 kg | OFFSET: -9

14"×7" 1522544-266 ACCENT: FRONT REAR 14"×8" 1522545-266 MATTE BLACK: FRONT 14"×7" 1522544-458 14"×8" 1522545-458

COMBAT (BEADLOCK RINGS INCLUDED)

WEIGHT: 7.3 kg | LOAD RATING: 729 kg | OFFSET: +38

ACCENT: FRONT/REAR 14"×7" 1523284 MATTE BLACK: FRONT/REAR 14"×7" 1523283



WEIGHT: 5.9 kg | LOAD RATING: 408 kg | OFFSET: +4 WEIGHT: 6.6 kg | LOAD RATING: 590 kg | OFFSET: -9

ACCENT 14"×7" 1522238-458 14"×8" 1522239-458

SHACKLE O

FRONT WEIGHT: 5.9 kg | LOAD RATING: 408 kg | OFFSET: +4 REAR WEIGHT: 6.4 kg | LOAD RATING: 590 kg | OFFSET: -9

14"×7" 1522546-266 ACCENT: REAR 14"×8" 1522547-266 14"×7" 1522546-458 MATTE BLACK: FRONT

SIX'R O

FRONT WEIGHT: 4.8 kg | LOAD RATING: 408 kg | OFFSET: +4 REAR WEIGHT: 5.7 kg | LOAD RATING: 590 kg | OFFSET: -9

MATTERIACK: FRONT 14"×7" 1521507-521 14"×8" 1521508-521 14"×7" 1521507-410 LUSTER: FRONT 14"×8" 1521508-410









14"×8" 1522547-458





CYCLONE

WEIGHT: 7.8 kg | LOAD RATING: 590 kg | OFFSET: +4

FRONT/REAR 15"×7" 1523184-266 MATTE BLACK: FRONT/REAR 15"×7" 1523184-458

■ HEXLR (BEADLOCK RINGS SOLD SEPARATELY)

WEIGHT: 7.3 kg | LOAD RATING: 590 kg | OFFSET: +38

FRONT/REAR 15"×7" 1522435-458

HALO (BEADLOCK RINGS INCLUDED)

WEIGHT: 7.7 kg | LOAD RATING: 726 kg | OFFSET: +38

FRONT/REAR 15"×7" 1523282 MATTEBLACK: FRONT/REAR 15"×7" 1523266

MATTE BLACK: FRONT/REAR 15" × 7" 1522550-458

☑ FLARE

WEIGHT: 8.1 kg | LOAD RATING: 590 kg | OFFSET: +4

FRONT/REAR 15"×7" 1523102-266 MATTEBLACK: FRONT/REAR 15"×7" 1523102-458

LUG NUTS O LUG NUTS REQUIRED SEE P. 59

WYDE (BEADLOCK RINGS SOLD SEPARATELY)

WEIGHT: 6.1 kg | LOAD RATING: 590 kg | OFFSET: +55

FRONT/REAR 15"×7" 1522550-266







	14" FORGED BEADLOCK Only used on REBLR	(RINGS PART #
)	Voodoo Blue	1522244-619
)	Machined	1522244-26
)	White	1522244-133
)	Indy Red	1522244-29
)	Orange Crush	1522244-58
`	Matte Black - Replacement	15221/16_/150

	Only used on HEXLR	PART#
A	Voodoo Blue	1522240-61
▣	Machined	1522240-26
©	White	1522240-13
0	Indy Red	1522240-29
€	Orange Crush	1522240-58
Ē	Matte Black - Replacement Only used on Halo	1523147-45

KNOW YOUR TERRAIN









IITTI TTV

1		UTILITY			DESERT/ ROCK	MUD/TRAIL
14"		HARVESTER 28" 8,047 km	HARVESTER 27" 8,047 km	PRESERVE 27" 8,047 km	CRAWLER XR 28" 4,828 km	MUD XC 27" 4,828 km
AMPLIFY Accent	0	2883225	2882388	2883208	2882394	2884272
AMPLIFY Matte Black	0	2883226	2882389	2883209	2882395	2884273
BUCKLE Accent	0	2883220	2882383	2883203	2881343	2884267
BUCKLE Matte Black	0	2883221	2882384	2883204	2881344	2884268
COMBAT Accent BEADLOCKS PRE-MOUNTED					2883213	
COMBAT Matte Black BEADLOCKS PRE-MOUNTED					2883212	
REBLR Matte Black BEADLOCKS SOLD SEPARATEL	O				2881386	
SHACKLE Accent	0	2883222	2882385	2883205	2881355	2884270
SHACKLE Matte Black	0	2883223	2882386	2883206	2881356	2884271
SIXR Luster	0				2881371	
SIXR Matte Black	0	2883224	2882387	2883207	2881372	2884269

WHEEL & TIRE SETS

↑	TRAIL	DESERT/ROCK
15"	ATTACK 2.0 28" 4,828 km	CRAWLER XG 28" 4,828 km
CYCLONE Accent	2883160	2883188
CYCLONE Matte Black	2883159	2883187
FLARE Accent	2883158	2883186
FLARE Matte Black	2883157	2883185
HALO Accent BEADLOCKS PRE-MOUNTED	2883162	2883190
HALO Matte Black BEADLOCKS PRE-MOUNTED	2883161	2883189
HEXLR Matte Black BEADLOCKS SOLD SEPARATELY	2883154	2883182
WYDE Accent	2883156	2883184

2883155

WYDE Matte Black

PURCHASE

DESERT/

INDIVIDUAL WHEELS & TIRES COMPLETE SETS AS LISTED

Exclusively at Polaris Authorized Dealers

BACKCOUNTRY/TRAIL

DUAL-THREAT 29" 4,828 km	DUAL-THREAT 26" 4,828 km	ATTACK 26" 4,828 km
2883146	2883138	2882390
2883147	2883139	2882391
2883148	2883140	2881335
2883149	2883141	2881336
2883219	2883217	
2883218	2883216	
		2881381
2883150	2883142	2881347
2883151	2883143	2881348
		2881359
2883152	2883144	2881360

REPLACEMENT CAPS

POLARIS CAPS		
LUSTER	ALL WHEELS EXCEPT	1521509-410
MATTE BLACK	WYDE & HEXLR	1521509-521
LUSTER	HEXLR	1522243-410
MATTE BLACK	HEALK	1522243-458

PRO ARMOR CAPS		
LUSTER	ALL WHEELS EXCEPT	5453209-410
MATTE BLACK	WYDE & HEXLR	5453209-458
MATTE BLACK	WYDE	1523063-458
LUSTER	LIEVID	1523015-410
MATTE BLACK	HEXLR	1523015-458



TIRE SEALANT

- » 946 mL 2830484
- » 3.8 LITER 2830485
- » 19 LITER 2830486
- » 19 LITER PUMP 2830487



COLBY VALVE SHORT ULTIMATE VALVE - 2 PACK

P. 87



COLBY VALVE EMERGENCY VALVE - 2 PACK

» 2883293



COLBY VALVE BOX COMBO

- Includes 8 Ultimate & 8 Emergency Valves
- » 2883294

LUG NUTS

12mm x 1.5 SPLINED LUG NUTS

16 LUG NUTS WITH WRENCH		2879332	
4 LUG NUTS WITHOUT WRENCH	ALL POLARIS RANGER 3-SEAT & CREW MODELS	2879331	
SPLINED LUG WRENCH		2204966	

3/8" - 24 HEX LUG NUTS

S HEX JG NUTS	CREW XP 900 '14, CREW 570-4 '14-20, 570 FULL-	2877409
HEX JG NUTS	SIZE '17-20, 570 '14-20, 500 '11-20	2876754





SEE P. 40 HUNT SEE P. 42

ROOFS



SPORT ROOF TOPSELLER

· Lightweight, rugged polyethylene construction

RANGER 570 FULL-SIZE

PERFORMANCE &

THE RANGER 570 FULL-SIZE builds on its legendary reputation for getting the job done. With the industry's most complete lineup of Polaris Engineered Accessories,

it's ready for anything your work demands.

- Offers protection from sun and rain
- » 2877946
- 570 FULL-SIZE '17-20
- » CREW 2878755 CREW 570 FULL-SIZE '18-20

BIMINI SOFT TOP

- · Tight-fitting canvas soft top with easy
- · Lightweight 600 denier, solution-dyed
- » 2876963-067 570 FULL-SIZE '17-20

ROOF/REAR PANEL



CANVAS ROOF/REAR PANEL

- · Constructed from premium, mold-resistant polyester with UV stabilizers
- Durable, heat-sealed vinyl window for
- » 2883471
- 570 FULL-SIZE '17-20

PROTECTION



BRUSHGUARDS

- Provides front impact resistance and headlight protection
- · Durable, scratch-resistant black powder coated finish
- » FRONT 2881662 » REAR • 2881661

CREW 570 FULL-SIZE '18-20, 570 FULL-SIZE '17-20

DOORS



RANGER CANVAS DOORS

- Constructed from premium, mold-resistant polyester with UV stabilizers
- Durable, heat-sealed vinvl window for crack resistance
- · Zip-down windows for adjustable ventilation
- » 2876962-067

570 FULL-SIZE '17-20 **REQUIRES 2883471** DOES NOT FIT WITH 2877946

WINDSHIELDS



POLY WINDSHIELD

- Optical-grade, .6 cm-thick polycarbonate for
- » HARD COAT 2879489 CREW 570 FULL-SIZE '18-20
- » GENERAL PURPOSE 2876958 CREW 570 FULL-SIZE '18-20, 570 FULL-SIZE '17-20

REAR PANEL



LOCK & RIDE HALF WINDSHIELD

- · Durable, optical-grade, .45 cm-thick polycarbonate
- · Half-height design delivers improved airflow for hot/dusty conditions
- · Retains sporty, rugged look
- » 2878756

CREW 570 FULL-SIZE '18-20, 570 FULL-SIZE '17-20

POLY REAR PANEL

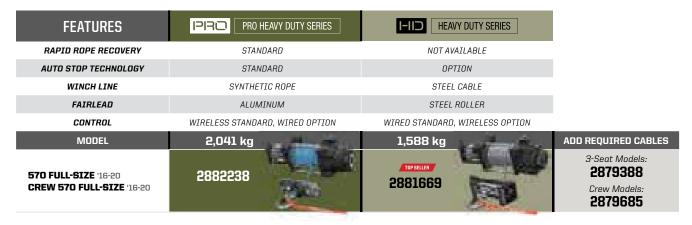
- · Constructed from thick, impact resistant
- · Delivers protection from the elements and
- · Scratch-resistant for years of clear vision
- · Contoured design eliminates perimeter framework for full rearward visibility
- » 2878165

CREW 570 FULL-SIZE '18-20, 570 FULL-SIZE '17-20

OCK & RIDE

ADD STORAGE **to your ranger 570 p. 70**

WINCHES



» 2875048

570 FULL-SIZE '17-20

570 FULL-SIZE '16-20

REVERSE

BEEPER

» 2880631

UPGRADE YOUR HD WINCH

WITH THESE ACCESSORIES

WIRELESS REMOTE

- Up to 15 m range with LED indicator
- Direct plug and play operation
- » 2879316 Works with 2881669

SYNTHETIC ROPE

Can be used with accessory

Does not interfere with rear

winch or plow systen

cargo drop gate

- » 2878888
- 1588 kg (WITH HOOK)
- AUTO STOP UPGRADE
 - Billeted aluminum

 - » 2881693 Works with 2881669

SYNTHETIC ROPE REQUIRED

HD OR PRO HD WINCHES

UPGRADE YOUR CONTROLS

WIRED REMOTE CONTROL

- · Must order remote handle and socket together
- » REMOTE HANDLE **4013466**
- » SOCKET 4014228

POWER CONTROLLER

- · Control your winch and plow hydraulics directly from the shift knob
- » 2879227
- 570 FULL-SIZE '17-20

HUNT


RANGER 570 with

RANGER 570 / 500 / EV

Look Carel Full Tip-Out Windshield - Glass Heater/Defrost Kit Polaris PRO HD 2041 kg Winch Kolpin Stronghold Gun Boot XL Transport









MAKEII YOUPS

POWER, COMFORT AND LEGENDARY RANGER

CAPABILITY combine to haul more, tow more and do more when you need it the most. A mid-size RANGER equipped with Polaris Engineered Accessories takes on all tasks.

HUNT

■ WINDSHIELDS	
& REAR PANELS	P. 66
■ HEATER	P. 68
■ WINCHES	P. 69
■ HUNT ACCESSORIES	P. 42

RANCH

■ WINDSHIELDS	
& REAR PANELS	P. 66
🗖 DOORS	P. 64
■ STORAGE	P. 70
■ COOLERS	P. 40

WORK

■ WINDSHIELDS	
& REAR PANELS	P. 66
■ DOORS	P. 64
■ WINCHES	P. 69
STORAGE	P. 70

TRAIL

ROOFS	P. 64
WINDSHIELDS	
& REAR PANELS	P. 66
l COOLERS	P. 40
	1.10

" 그는 사람들이 하는 사람들이 이 사람들이 사람들이 사람들이 되었다. 그 사람들이 가지 하는 사람들이 되었다면 이 사람들이 되었다면 사람들이 살아 되었다면 하는 사람들이 되는 것이다.

2-SEAT & CREW













POLARIS ENGINEERED®

ADVANTAGES

PREMIUM FEATURES



UNPRECEDENTED VENTILATION **OPTIONS**



EASY AND FAST INSTALLATION

POLY VS STEEL

- · Water run-off
- Mounting features:
 easily add accessories & lighting
- Liner ready
- Lightweight

- Heavy duty/durable
- Low profile
- Unique style

SHIELD AGAINST DRIVING RAIN OR THE BLISTERING SUN. Choose from poly or steel and know that you are protected from the elements with a seamless integrated roof.

POLY Lightweight, durable and impact-resistant. A poly roof can take the abuse of a tight trail and still protect.



SPORT ROOF - POLY TOPSELLER

- · Provides shade, superior overhead protection
- \bullet Tough injection-molded design resists distortion from the elements
- · Polaris Pursuit Camo offers effective visual camouflage in the field



- » 2-SEAT POLARIS PURSUIT CAMO 2883237
- 500 '17-20, 570 '15-20, EV '15-20
- » 2-SEAT BLACK 2883236

STEEL For the ultimate in strength and protection.

HD ROOF - STEEL


- Stout 12-gauge steel construction
- · Powdercoated finish for scratch and corrosion resistance
- · Interior fabric liner provides sound reduction
- » 2-SEAT 2879954
- 500 '17-20, 570 '15-20, EV '15-20







WINDSHIELDS & REAR PANELS

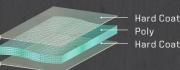


GLASS 🗷 POLY

- Superior optical clarity (automotive level)
- · Scratch resistant
- · Curved to fit, seals tight
- · Cold weather/ heavy duty
- Wiper ready (Windshield only)



- Lightweight, flexible, easy to store/remove
- · Impact-resistant
- · Tight seal keeps out rain and dust







AIRTIGHT GASKET SEAL



VENTING OPTIONS



MULTI-FUNCTION FEATURES

WINDSHIELDS



LOCK & RIDE TIP-OUT WINDSHIELD - GLASS

- · Made of strong, optical-grade laminate safety glass
- · Provides optimal visibility and the best protection from wind, inclement weather and off-road hazards
- · Minimal perimeter framework for a low profile and full visibility
- Tip-out feature adjusts the windshield to an open position to enjoy airflow in the cab

500 '17-20, 570 '15-20, CREW 570-4 '15-20, EV '15-20



FULL WINDSHIELD - GLASS

- · Provides the highest level of scratch resistance
- » 2881783

500 '17-20, 570 '15-20, CREW 570-4 '15-20, EV '15-20



LOCK & RIDE FULL WINDSHIELD - POLY

- · Durable, optical-grade, 0.6 cm-thick polycarbonate offers outstanding rider protection and visibility
- · Windshield has minimal perimeter framework for full visibility
- » 2883318

500 '17-20, 570 '15-20, CREW 570-4 '15-20, EV '15-20

INSTALLATION



LOCK & RIDE HALF WINDSHIELD - POLY

- · Strong, durable polycarbonate half windshield delivers a combination of protection and airflow into the cab
- · Half windshield offers protection from rain, sleet, spray, and off-road hazards
- » 2883320

500 '17-20, 570 '15-20, CREW 570-4 '15-20, EV '15-20



FLIP-DOWN WINDSHIELD - HARD COAT POLY

- · 2 venting options: fully sealed or flip-down/ remove upper half for some protection with maximum ventilation
- » 2882178

500 '17-20, 570 '15-20, CREW 570-4 '15-20, EV '15-20



LOCK & RIDE VENTED WINDSHIELD -HARD COAT POLY

- Frameless design for maximum visibility
- · Added vents for airflow on a hot day or defrosting on a cold day
- » 2883342

500 '17-20, 570 '15-20, CREW 570-4 '15-20, EV '15-20



LOCK & RIDE FULL WINDSHIELD -HARD COAT POLY

- Durable, optical-grade, 0.6 cm-thick polycarbonate offers outstanding rider protection and visibility
- Windshield has minimal perimeter framework for full visibility

500 '17-20, 570 '15-20, CREW 570-4 '15-20, EV '15-20



LOCK & RIDE REAR PANEL - GLASS

- Durable, tempered laminate glass provides a high level of scratch resistance

500 '17-20, 570 '15-20, CREW 570-4 '15-20, EV '15-20



LOCK & RIDE REAR PANEL - POLY TOPSELLER

· Strong, 0.6 cm-thick polycarbonate provides outstanding impact and scratch resistance

» 2879812

500 '17-20, 570 '15-20, CREW 570-4 '15-20, EV '15-20



REDUCE IN-CAB DUST SWIRL BY ADDING A REAR PANEL

With a windshield and roof installed, turbulent air develops behind the cab. Add a rear panel to reduce dust intrusion from this swirl.

HARD COAT POLY // **30X** MORE SCRATCH RESISTANT

CONVENIENCE & PROTECTION

CONVENIENCE **FEATURES**

CAB SEAL SYSTEM

» 2 SEAT • 2880508

500 '17-20 570 '15-20 CREW 570-4 '15-20 EV '15-20, EV LI ION '16-19 (INCLUDED WITH PREMIUM DOORS)

EPS SYSTEM

(ELECTRIC POWER STEERING)

- Enjoy smooth, easy, precise, responsive automotive-quality power steering
- EPS provides a light steering feel in all situations, including low-speed maneuvering through challenging

570 '15-20. CREW 570-4 '15-20 1824163 REQUIRED FOR 2016 AND NEWER 570 MODELS

HORN

» 2879273 EV '15-20

AUXILIARY BATTERY KIT

500 '17-20, 570 '15-20, CREW 570-4 '15-20,

» 2880555 EV '15-20

REVERSE WARNING ALERT

» 2880631

500 '17-20, 570 '15-20, CREW 570-4 '15-20

SPEEDKEY®

» 2879988

570 '15-20, CREW 570-4 '15-20

EV OUICK CHARGING SYSTEM

» 2880556

EV '15-20



FIELD TESTED INTERIOR

ADD SUPERIOR ALL-WEATHER FUNCTIONALITY and comfort to your RANGER with premium Polaris Engineered Accessories. Keep warm on the coldest of days with a heater kit and improve visibility with a Windshield Wiper and Washer System or Large Rear View Mirror.



8-VENT HEATER & **DEFROST SYSTEM**

» 2879967

570 '15-20, CREW 570-4 '15-20 A Requires Battery Connection Cable



LARGE REAR VIEW MIRROR TOP SELLER

» 2879969

500 '17-20, 570 '15-20, CREW 570-4 '15-20

WINDSHIELD WIPER & **WASHER SYSTEM**

- · Use with Full Glass Windshield 2881783 only
- 500 '17-20, 570 '15-20, CREW 570-4 '15-20, EV '15-20 ♠ Requires Battery Connection Cable



STANDARD BRUSHGUARDS

PERFECT FOR: INCREASED PROTECTION AROUND LIGHTING AND FENDERS







» FRONT • 2879973 » REAR • 2879972 500 '17-20, 570 '15-20, CREW 570-4 '15-20, EV '15-20

ROCK GUARDS WITH STEP



- · Durable, stamped plate steel construction
- Provides additional protection for side of vehicle.
- · Integrated boot scraper helps keep interior clean
- » 2 SEAT 2879974

500 '17-20, 570 '15-20, EV '15-20

WINCHES

FEATURES	PRO HEAVY DUTY SERIES	I-II⊃ HEAVY DUTY SERIES	
RAPID ROPE RECOVERY	STANDARD	NOT AVAILABLE	
AUTO STOP TECHNOLOGY	STANDARD	OPTION	
WINCH LINE	SYNTHETIC ROPE	STEEL CABLE	
FAIRLEAD	ALUMINUM	STEEL ROLLER	
CONTROL	WIRELESS STANDARD, WIRED OPTION	WIRED STANDARD, WIRELESS OPTION	
MODEL	2,041 kg	1,588 kg	ADD REQUIRED CABLES
570 '15-20 CREW 570-4 '15-20 500 '17-20	2882238	2881669	2-Seat Models: 2879990 Crew Models: 2880929

UPGRADE YOUR HD WINCH

WITH THESE ACCESSORIES



SYNTHETIC ROPE

2 041 kg

» 2879187

2878888 Works with 2881669

AUTO STOP UPGRADE

 Replaces stock fairlead (WITH HOOK) » 2881693

Works with 2881669 SYNTHETIC ROPE REQUIRED

Billeted aluminum

UPGRADE YOUR CONTROLS

HD OR PRO HD WINCHES

WIRED REMOTE CONTROL POWER CONTROLLER

 Must order remote handle and socket together.

» REMOTE HANDLE 4013466

» SOCKET

4014228

» 2879227

500 '11-20, 570 '14-20,

Control your winch and

plow hydraulics directly

from the shift knob

CREW 570-4 '14-20, EV '11-20

2-SEAT & CREW



LOCK & RIDE

EXCLUSIVE AND AVAILABLE ON ALL POLARIS VEHICLES, LOCK & RIDE ACCESSORIES LET YOU OUICKLY CHANGE FROM ONE TASK TO ANOTHER WITH HUNDREDS OF OPTIONS.

WITH THE FLIP OF A LEVER, LOCK & RIDE PLUNGERS USE



LOCK & RIDE CARGOMAX SYSTEM

- · Comes standard with a support bar that ties the two sides together for a sturdy cargo hold
- Adjustable utility hooks provide more options for hanging tools, cords or gear
- Two sides and a support bar included

500 '17-20, 570 '15-20, CREW 570-4 '15-20, EV '15-20



CARGO BED MAT

- · Non-slip surface to better secure loads
- · Protect the cargo bed from scratches and scuffs
- · Lifts out and is easy to clean
- · Can be cut to access factory tie-down cleats

500 '11-20, 570 '14-20, CREW 570-4 '14-20, EV '11-20



FIRE EXTINGUISHER HOLDER

- Quick-release strap allows for easy access
- » 2882158

500 '17-20, 570 '15-20, CREW 570-4 '15-20, EV '15-20



UNDER SEAT STORAGE BOX

» 2880046

500 '17-20, 570 '15-20, CREW 570-4 '15-20, EV '15-20



ALL RANGER MODELS



• The most versatile Lock & Ride accessory - add as

- many as you need to secure your cargo with bungee cords or straps
- » 2881545

ALL RANGER CARGO BOXES

LOCK & RIDE D-RINGS



500 '11-20, 570 '14-20, CREW 570-4 '14-20, EV '11-20



LOCK & RIDE STORAGE BOX

- Rugged roto-molded construction locks for security and is water-resistant
- · Low-profile design retains additional hauling capacity on top of vault
- ullet Sliding drawer features foam padding and adjustable dividers
- Fits perfectly in the bed of your RANGER, pickup box or full-size SUV

500 '11-20, 570 '14-20, CREW 570-4 '14-20, EV '11-20, EV LI ION '16-19



LOCK & RIDE TOOL RACK

- · Attach on the inside or outside of the cargo bed
- » 2881533

500 '11-20, 570 '14-20, CREW 570-4 '14-20, EV '11-20

STRAPS

3.8 cm x 4.6 m 2494.8 kg **RATCHET STRAP**

- · Heavy duty webbing
- 2 Pack
- » 2884031

LOCK & RIDE QUICKSTRAP

- The quickest and most secure way to mount Polaris accessories
- Sold as a pair
- » 2882187

ALL COOLERS, RANGER CARGO BOXES

5.1 cm x 6.1 m 4535.9 kg **RATCHET STRAP**

- Heavy duty webbing
- » 2884032



DO MORE











SEE P. 44



LIGHTING SEE P. 50





SEALED COVERAGE

ROOFS



REDUCE STANDING WATER



INSTALLATION

PREMIUM FINISH **AND QUIETER RIDE**



- · Water run-off
- Mounting features:
 easily add accessories & lighting
- Lightweight

PREMIUM

ROOF - POLY

Heavy duty/durable

STEEL

- Low profile
- Unique style

Choose from poly or steel, and get on your way with protective peace of mind.

SHIELD AGAINST DRIVING RAIN OR THE BLISTERING SUN.

POLY

Lightweight, durable and impact-resistant. A poly roof can take the abuse of a tough trail and still protect

» POLARIS PURSUIT CAMO 2882913

» BLACK • 2882912 XP 900 '13-19

ROOF LINER INCLUDED SPORT ROOF POLY TOP SELLER

» RI ACK • 2882911 XP 900 '13-19



CREW - POLY » POLARIS PURSUIT CAMO

PREMIUM ROOF

2883277 CREW XP 900 '15-19 ROOF LINER INCLUDED

SPORT ROOF CREW POLY TOP SELLER

3 BLACK • 2883274 CREW XP 900 '15-19

ROOF LINERS

Get a touch of premium comfort, reduce cab noise and hide wiring. Roof liners are included with all premium poly roofs.

PREMIUM ROOF LINER

» 2882914 XP 900 '13-19

* WORKS WITH 2882911, 2882912 2882913



PREMIUM ROOF **CREW LINER**

2883457

CREW XP 900 '15-19

STEEL



HD ROOF - STEEL

» 2879881 XP 900 '13-19 ROOF LINER INCLUDED

UPGRADE YOUR HD WINCH

WITH THESE ACCESSORIES

WIRELESS REMOTE

Up to 15.2 m range

XP 900 '13-19

CREW XP 900 '14-19

- Direct plug and play operation » 2879316
- SYNTHETIC ROPE 2 041 kg » 2879187
- 1,588 kg (with Hook) » 2878888 2,722 kg

RANGER XP 900

Engineered Accessories. Find everything you need to outfit your trusted partner for

WINCHES

FEATURES

RAPID ROPE RECOVERY

AUTO STOP TECHNOLOGY

WINCHIINE

FAIRLEAD

CONTROL

MODEL

the task at hand.

AUTO STOP UPGRADE

PRO HEAVY DUTY SERIES

2,041 kg

2882236

STANDARD

STANDARD

SYNTHETIC ROPE

ALUMINUM

WIRELESS STANDARD, WIRED OPTION

2,722 kg

2882237

- · Billeted aluminum
- socket together Replaces stock fairlead » REMOTE HANDLE

HEAVY DUTY SERIES

NOT AVAILABLE

прттпи

STEEL CARLE

STEEL ROLLER

WIRED STANDARD, WIRELESS OPTION

2881667

HD OR PRO HD WINCHES

WIRED REMOTE CONTROL

Must order remote handle and

UPGRADE YOUR CONTROLS

1,588 kg 🖊 TOP SELLE

» 2881692 4013466

RANGER XP 900

MAKE IT YOURS.

POWER CONTROLLER

ADD REQUIRED CABLES

3-Seat Models

2879388

Crew Models:

2879685


- · Control your winch and plow hydraulics directly from the shift knob
- » 2879227

Works with 2881667 CREW XP 900 '14-19, » SOCKET SYNTHETIC ROPE REQUIRED XP 900 '13-19 Works with 2881667 » 2879188 4014228

REAR PANELS 8 DOORS

WINDSHIELDS

TIP-OUT WINDSHIELD - GLASS TOPSELLER



GLASS

· Tip-out design allows for partial

• Gas shocks assist in easy opening

· 360° gasket for reliable protection

XP 900 '14-19, CREW XP 900 '14-19

venting or open-air freedom

and closing

and comfort

» 2882189

Venting

GLASS POLY

- Superior optical clarity (automotive level)
- Scratch resistant
- Curved to fit, seals tight · Cold weather/ heavy duty

· Automotive-style curved glass

• Designated mounting locations

Bolt-on design installs directly on the cab frame

and optimized visibility

· Improved interior sound dampening

- Wiper ready



- · Impact-resistant
- Tight seal keeps out rain and dust

LOCK & RIDE FULL WINDSHIELD - GLASS TOPSELLER

• Provides the highest level of scratch resistance

XP 900 '13-19, CREW XP 900 '14-19

» 2882191



Hard Coat

Hard Coat

Poly

EASY AND FAST INSTALLATION



AIRTIGHT GASKET SEAL



FEATURES



VENTING OPTIONS

HARD COAT POLY // 30X MORE SCRATCH RESISTANT

POLY



LOCK & RIDE FULL WINDSHIELD **VENTED - HARD COAT POLY**

- Frameless design for maximum visibility
- · Added vents for airflow on a hot day or defrosting on a cold day
- » 2883266

XP 900 '13-19, CREW XP 900 '15-19



LOCK & RIDE FULL WINDSHIELD -HARD COAT POLY TOPSELLER

- Frameless design for maximum visibility

XP 900 '13-19, CREW XP 900 '15-19

WIPER & WASHER SYSTEM ADD ALL-WEATHER VISIBILITY **MOUNTING BRACKET** WINDSHIELD WIPER & WASHER SYSTEM » 2207624 SECRETARION. P. 24



FULL WINDSHIELD - POLY

- · Frameless design for maximum visibility
- » 2883278

XP 900 '13-19, CREW XP 900 '15-19



HALF WINDSHIELD - POLY

- Deflects air flow from straight on, but still provides
- » 2883301

XP 900 '13-19. CREW XP 900 '15-19





REAR PANELS

AIRTIGHT GASKET SEAL



MULTI-FUNCTION FEATURES



VENTING **OPTIONS**

Poly Hard Coat



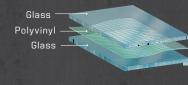
PREMIUM FEATURES & SOUND DAMPENING DOOR LINERS



UNPRECEDENTED **VENTILATION OPTIONS**



EASY AND FAST INSTALLATION



EASY AND FAST

INSTALLATION

GLASS

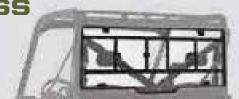
- Superior optical clarity (automotive level)
- Scratch resistant
- · Curved to fit, seals tight
- · Cold weather/heavy duty



- · Lightweight, flexible, easy to store/remove
- · Impact-resistant
- · Tight seal keeps out rain and dust







LOCK & RIDE REAR PANEL - SLIDING GLASS

- · Sliding window provides ventilation, cab comfort and access to cargo in rear box
- » 2879015

XP 900 '13-19, CREW XP 900 '14-19



LOCK & RIDE REAR PANEL - GLASS TOPSELLER

» 2879013



POLY



LOCK & RIDE REAR PANEL - POLY, POLARIS PURSUIT CAMO

- Strong, thick polycarbonate provides outstanding impact and scratch resistance
- \cdot Installs in contours of cab frame with 360° gasketing for outstanding protection, comfort, fit and finish
- » 2883774

XP 900 '13-19, CREW XP 900 '15-19



LOCK & RIDE REAR PANEL - POLY, CLEAR TOPSELLER

- $\bullet \ \, \text{Strong, thick polycarbonate provides outstanding impact and scratch resistance}$
- \bullet Installs in contours of cab frame with 360° gasketing for outstanding protection, comfort, fit and finish
- » 2883773
- XP 900 '13-19, CREW XP 900 '15-19

REDUCE IN-CAB DUST SWIRL BY ADDING A REAR PANEL

With a windshield and roof installed, turbulent air develops behind the cab. Add a rear panel to reduce dust intrusion from this swirl.

PREMIUM POLY DOORS

POWER WINDOW

The ultimate door offering power windows with switches mounted

HINGED & FIXED WINDOW

- A premium, door offering hinged windows for airflow adjustment
- Front Windows feature Glass

ZIP WINDOW

with adjustable zipper ventilation and see-through bottom panel.

CANVAS DOORS

HALF DOORS

Keep the trail debris out while maintaining great airflow into the cab. Heavy-duty steel frame with slam latch fits perfectly to the chassis.

Hinged Window Doors - Poly Black

Polaris Pursuit Camo 2881253 2881460

Zip Window Door - Canvas

2878853



STEEL DOORS

Half Doors - Steel 2883965



FRONT DOORSTO 900 13-19, CREW XP

♠ Requires Battery Connection Cable DOES NOT FIT HVAC & CREW MODELS

Power Window Doors - Poly

DOES NOT FIT CREW XP 900

Black

2880503

The Power Window Door is not an available option for the rear, the Fixed Window Door is recommended.

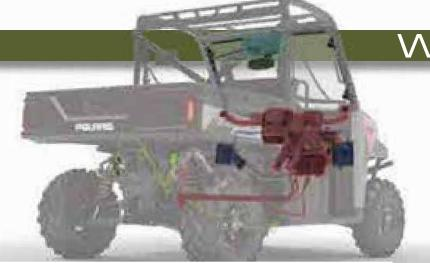


Fixed Window Doors - Rear - Poly Rlack 2879641



Zip Window Doors - Rear - Canvas Rlack 2879899









BLUETOOTH[®], APPLE[®] CONTROL, AM/FM DASH STEREO & 2 x 13.3 cm SPEAKERS BY MB QUART®

- All-in-one solution for giving your vehicle a performance-ready sound
- · AM/FM tuner with external antenna
- · Powerful 45-watt x 4 channel amplifier
- Two off-road grade 13.3 cm speakers

XP 900 '13-19, CREW XP 900 '14-19

⚠ Requires Battery Connection Cable

WINDSHIELD WIPER & WASHER SYSTEM TOPSELLER

» 2879754

XP 900 '13-19, CREW XP 900 '14-19 ♠ Requires Battery Connection Cable

HARD COAT POLY WINDSHIELD WIPER **& WASHER MOUNTING BRACKET**

- Works with Hard Coat Poly Windshields 2883266 & 2883300
- » 2207624

XP 900 '13-19, CREW XP 900 '15-19



DOME LIGHT

USB input and Bluetooth' compatible

· System mounts into pre-designated

· Easily add on other components

mounting locations in the vehicle dash

- Fits Poly and Premium Roofs only
- » 2879270 XP 900 '13-19 CREW XP 900 '14-19



» 2879969



REAR VIEW CAMERA MIRROR

- · Mirror automatically switches to a back-up display when shifting to reverse
- » 2881483
- XP 900 '13-19, CREW XP 900 '14-19
- ⚠ Requires Battery Connection Cable



WIDE ANGLE **REAR VIEW MIRROR**

• Large 6.4 cm x 35.6 cm adjustable convex mirrored surface gives you a full-spectrum view

» 2881439

XP 900 '13-19, CREW XP 900 '14-19

SPEEDKEY®

- · Alternate key governs vehicle speed to 40.2 kmph max. Vehicle owner controls level of power available
- » 2879988

XP 900 '14-19, CREW XP 900 '14-19

HORN

» 2879273

XP 900 '13-19, CREW XP 900 '14-19

REVERSE **WARNING ALERT**

» 2876228

XP 900 '13-19, CREW XP 900 '14-19

· Increase your comfort in the colder months with heated seats Installs into stock seats

» 2879271 XP 900 '13-19. CREW XP 900 '14-19

Requires Battery Connection Cable

HEATED SEAT SYSTEM

FULL-SIZE SEATSAVER® - SPLIT BENCH SEAT

- · Covers the back and bottom of seat
- » REALTREE XTRA® CAMO 2882352-587
- » CARHARTT® BROWN 2882352-218
- » CARHARTT° GRAVEL 2882352-458

XP 900 '13-16, CREW XP 900 '14-19 CREW: FITS FRONT SEATS ONLY

FULL-SIZE SEATSAVER®- FULL BENCH SEAT

- · Covers the back and bottom of seat
- » REALTREE XTRA® CAMO 2882351-587
- » CARHARTT® BROWN 2882351-218
- » CARHARTT® GRAVEL 2882351-458

XP 900 '13-19. CREW XP 900 '14-19 CREW: FITS FRONT SEATS ONLY

8-VENT HEATER & DEFROST SYSTEM TOPSELLER

- · Easily control the climate inside your cab in any season
- Helps defrost windshields and keeps you warm or cool
- · Heat and fan dash-mounted controls
- Manual vents
- » 2880023

XP 900 '13-19. CREW XP 900 '14-19

A Requires Battery Connection Cable

NOISE REDUCTION SYSTEM

» 2881508

XP 900 '13-19. CREW XP 900 '14-19

EPS SYSTEM (ELECTRIC POWER STEERING)

» 2880083

XP 900 '13-19, CREW XP 900 '14-19



STEP 1

ADD A BATTERY CONNECTION CABLE	3-SEAT	CREW
▲ Battery Connection Cable	2879388	2879685

STEP 2 ADD ACCESSORIES

POWER WINDOW DOORS		3-SEAT	CREW
Power Window Doors - Poly - Black	2880503	х	
WINDSHIELD WIPER & WASHER SYSTEM		3-SEAT	CREW
Windshield Wiper & Washer System	2879754	X	X
HEATER & DEFROST SYSTEM		3-SEAT	CREW
8-Vent Heater & Defrost System	2880023	х	Х
AUDIO: DASH RADIO		3-SEAT	CREW
AUDIO: DASH RADIO Bluetooth", Apple" Control, AM/FM Dash Stereo & 2 x 13.2 cm Speakers by MB Quart"	2882750	3-SEAT	CREW X
Bluetooth", Apple" Control, AM/FM Dash	2882750		
Bluetooth", Apple" Control, AM/FM Dash Stereo & 2 x 13.2 cm Speakers by MB Quart"	2882750 2879270	Х	Х
Bluetooth", Apple" Control, AM/FM Dash Stereo & 2 x 13.2 cm Speakers by MB Quart"		X 3-SEAT	X

STEP 3

CONCEAL WIRING FOR A FINISHED, COMFORTABLE LOOK	3-SEAT	CREW
Premium Roof Liner	2882914	2883457

3-SEAT & CREW

81




LOCK & RIDE STORAGE BOX

- Enough room to store all the tools you need to get the job done
- Internal organizational dividers keep gear from rolling around
- · Easily detaches from vehicle
- » 2883279

XP 900 '13-19, CREW XP 900 '15-19





LOCK & RIDE TIP-DOWN HEADACHE RACK

- \bullet Rack tips down for additional storage solutions with space below
- \bullet Lightweight and heavy-duty rack protects the cab of your RANGER and lets you haul even more
- » 2881531

XP 900 '13-19, CREW XP 900 '15-19 (DOES NOT FIT HIGH LIFTER MODELS)

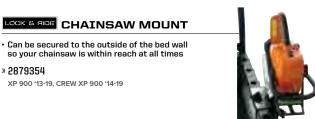


FIRE EXTINGUISHER HOLDER

- Only holds a 8.3 cm diameter extinguisher
- Quick release strap allows for easy use
- » 2882158

» 2879354

XP 900 '13-19, CREW XP 900 '14-19



LOCK & RIDE CARGOMAX SYSTEM

- \bullet Comes standard with a support bar that ties the two sides together
- Designed to attach to the Lock & Ride Tip-Down Headache Rack for additional support and three-sided containment
- · Adjustable utility hooks provide more options for hanging tools, cords or gear
- » 2882177

XP 900 '13-19, CREW XP 900 '14-19



LOCK & RIDE BOOMLESS UTILITY SPRAYER - 227 L

» 2879799

XP 900 '13-19, CREW XP 900 '14-19



- · Non-slip surface to better secure loads and keep cargo bed clean
- » 2881484

XP 900 '13-19, CREW XP 900 '14-19



LOCK & RIDE SPARE TIRE MOUNT

- \bullet Be ready for an unexpected flat with a spare that's conveniently along for the ride
- » 2881529

XP 900 '13-19, CREW XP 900 '14-19



LOCK & RIDE TOOL RACK

- · Attach on the inside or outside of the cargo bed
- » 2881533

XP 900 '13-19, CREW XP 900 '14-19

TOW & HAUL



TRAILER BALLS

- » 5 cm WITH 1.9 cm SHANK
- » 4.8 cm WITH 1.9 cm SHANK 2877602



5 cm BALL MOUNT

» 5 cm RECEIVER 2875320



3:1 HITCHES

- » 5 cm x 5 cm RECEIVER
- 2830522 » 3 cm x 3 cm RECEIVER
- 2830523
- » 4.8 cm REPLACEMENT BALL 2830524

ALL RANGER MODELS



FRONT MOUNT RECEIVER HITCH

- Standard 5 cm receiver mount bolts directly to the frame
- UTV attachment works with Polaris bumpers
- · Rated at 45 kg tongue weight and 454 kg towing
- » 2878846

XP 900 '13-19, CREW XP 900 '15-19

PROTECTION

STANDARD BRUSHGUARDS

PERFECT FOR: INCREASED PROTECTION AROUND LIGHTING AND FENDERS







» FRONT • 2878839
XP 900 '13-19, CREW XP 900 '14-19
FRONT BRUSHGUARD DOES NOT FIT HIGH LIFTER MODELS



XP ROCK GUARD WITH STEP

- Durable, stamped plate steel construction
- \bullet Provides additional protection to side of vehicle
- Integrated boot scraper helps keep interior clean
- » 3-SEAT 2878843 XP 900 '13-19

FULL-WINDSHIELD - POLY

- .32 cm clear poly carbonate
- Mounts with 4 simple p-clamps
- » 2883288 150 '19-20



HALF-WINDSHIELD - POLY

• 33 cm tall

HIT THE TRAI

ACCESSORI

- .32 cm clear poly carbonate
- Mounts with 4 simple p-clamps
- » 2883298 150 19-20



SPORT ROOF - POLY

- Shields you from rain, snow, sun
- Easy install
- » BLACK 2883289

150 '19-20

DO MORE

COOLERS SEE P. 40



HUNT

COLD WEATHER

SEE P. 44



LIGHTING



WHEELS & TIRES

FRONT & REAR BRUSHGUARD - SET

- Includes front and rear bumper
- Durable, E-coated steel construction
- » BLACK 2883287

150 '19-20



PROTE



FOR THE LIFE OF YOUR RIDE ONLY THE BEST WILL DO

To create the best oil for any terrain, we invest in rigorous testing to ensure our oil delivers the consistency and performance you demand. The results are Polaris Engineered Lubricants that are tested and perfected to deliver excellent total engine protection for the life of your ride.

WHAT COUNTS IN OIL TESTING:

- 1. Does it protect the engine at high temperatures?
- 2. Does it keep the engine free from carbon and buildup?
- 3. Does the oil hold its viscosity over time?

ENGINE CHECKPOINTS

When evaluating an engine oil and its ability to protect and preserve the engine's power output and lifespan, Polaris engineers focus on key areas within the engine. some of the most critical ones include:

RING LANDS: Poor oxidative performance can lead to carbon and varnish buildup, which results in poor ring seal and loss of power, combustion blow by and fuel dilution of the oil.

PISTON RINGS: During the combustion process, extreme pressures are placed on the top ring, forcing it outward toward the cylinder wall, sealing the combustion chamber. With so much force applied, poor oil film strength between the top ring and the cylinder wall can lead to cylinder wear and loss of power.

ROD BEARINGS: Engine bearings ride on an extremely thin hydrodynamic film of oil. Poor oil film strength or using an oil with a thinner viscosity, can lead to premature bearing wear or even engine failure. Using an oil with high film strength and a strong viscosity, like PS-4 full synthetic, will extend the service life of your engine.

CAMSHAFT: Direct Acting Overhead Camshafts are used on many Polaris Prostar Engines. In this application the camshaft pushes directly on the valve, creating very high contact pressures compared to other camshaft configurations. These forces are so great that inferior oil can break down and be forced out of the contact area leading to increased wear. PS-4 full synthetic additives are specifically designed to provide wear protection against this.

POLPERS POLAPUS POLARIS of courts. PE-A more non OIL CHANGE PP-4 DIL CHANGE KIT ORV MAINTENANCE \$8.40 A CREAT LINE AND AND

SPECIFIC NEEDS, SPECIFIC OILS

Polaris invests millions in engine development, and part of that investment is making sure its lubricants-critical to engine performance-are the right formula for your specific engine.

PS-4 is designed specifically for Polaris 4-cycle engines and has high film strength and wear protection under extreme loads and temperatures. Exclusive anti-wear additives protect engine parts with extra rust and corrosion protection.

PS-4 FULL-SYNTHETIC OIL

PS-4 is optimal for ambient operating temperatures of -40° C to 38° C

OUR FORMULATION

2876245

- Full-synthetic formula with wide,
- Extreme cold weather flow and

5W-50 viscosity range

2876244

 Maximum rust and corrosion protection Proprietary anti-wear additive system

YOUR ADVANTAGE

- All-weather engine protection
- Easy starting in all conditions

» 1249 L Tote

- Internal engine protection from extreme temperature fluctuations and periods of non-use or storage
- Reduced friction, protects cams, pistons, bearing and valvetrain components from wear

» 208 L Drum

2876246

PS-4 EXTREME-DUTY FULL-SYNTHETIC DIL

PS-4 Extreme Duty is optimal for ambient operating temperatures of -18° C to 54° C

OUR FORMULATION

- Extreme high-temperature engine protection
- Full-synthetic formula with strong, 10W-50 viscosity range
- Protects against rust and corrosion of internal engine parts during periods of non-use or storage

» 381

2878919

YOUR ADVANTAGE

- High-strength film protection withstands extreme heat, stress and sustained high RPM conditions
- Extremely shear stable, maintains viscosity under heat and stress
- Protects engine from moisture that can build up inside the engine as a result of extreme temperature fluctuations

» 208 L Drum

2879002

OIL CHANGE KITS (OIL & FILTER)

These convenient kits include everything you need to change your oil. The correct filter and oil volume for your vehicle.

IPS-4	PS-41	EXTREME DUTY
PART NUMBER	VEHICLE FITMENT	PART NUMBER
2202166	RANGER/RZR/SPORTSMAN 570, TWIN 600, TWIN 700, TWIN 800	2879004
2879323	RANGER, POLARIS GENERAL, RZR 900/1000, RS1	2879324
2877473	RANGER/ SPORTSMAN 300-500, SPORTSMAN/SCRAMBLER 500/850/1000	2878924
2881696	RZR TURBO	2881697

OIL DEVELOPMENT

» 60.6 L

2876247

POLARIS INVESTS IN EACH OIL AT AND ABOVE THESE LEVELS.



POLARIS OIL



» Tote

2879001





» 60.6 L

2879003

DOT 4 BRAKE FLUID

A high-quality brake fluid designed for use in Polaris hydraulic brakes. Superior high-temp characteristics plus anti-corrosive additives extend the life of brake system components and provide consistent, positive braking.

Change every 200 hours, 3200 km or every

» 355 mL • 2872189

ANTI-FREEZE

Organic acid technologies to prevent corrosion on metal and maximize cooling system

Change every 60 months.

- » .95 L 2880514
- » 208 L 2880512

Provides positive 4WD engagement in extreme cold or high heat conditions. Unique friction additives protect internal components under heavy loads and promote positive engagement

Change every 100 hours or yearly.

- » 3.8 L 2880513

» .95 L • 2877922

. components, eliminate scaling,

- » 9.5 L 2877923

DEMAND DRIVE FLUID

· Everything you need to maintain your drive train,

ORV MAINTENANCE KIT

LUBRICANT

ACCESSORIES

» 2871312

» 2830513

» 2871285

PUMP

» 2870465

FLEX SPOUT

GREASE GUN KTT

FITS 2871322 ALL-SEASON AND

2D BATTERY-OPERATED

· Liquid transfer pumps 5-6

quarts/min suctioning power

· Use with gas, water, oil, and

other non-corrosive liquids

Convenient easy pour flex spout fits all Polaris quart, gallon, and 9.5 L bottles

· Attaches to 3.8- or 9.5-liter

Bottle for easy, no-drip

SIPHON PUMP

- Includes: 1.4 L AGL, .95 L Angle Drive Fluid, 1 pint



PREMIUM GAS SHOCK OIL

- » .95 L 2870995 » 9.5 L • 2872279
- FOX® REBUILDABLE



MAINTENANCE

FLUIDS

AGL

OIL

Extreme pressure additives protect

gears, drive chain, and bearings

typical gear case oils, AGL's unique

viscosity range allows instant flow and film protection in extreme cold or high heat environments.

from scoring and wear. Unlike

Change every 100 hours, 12 months or 1600 km. » .95 L • 2878068

» 3.8 L • 2878069

» 9.5 L • 2878070

» 208 L • 2879594

Maximum protection for your 4-cycle engine. Exclusive anti-wear additives protect your engine and extend the life

of engine components

Change every 100 hours,

6 months or 800 km.

10WT GAS SHOCK OIL

SUSPENSION/

A heavy-duty lubricant

Add every 50 hours, 3 months or 800 km.

» 89 mL • 2871515

» 414 mL • 2871551

U-JOINT GREASE

formulated with molybdenum

disulfide to accept the high

shock applications of Polaris

ATV shaft drive universal joints.

».95 L • 2874124 WALKER EVANS REBUILDABLE SHOCKS



CHAIN LUBRICANT

» 473 mL AEROSOL 2872348



ALL-SEASON GREASE TUBE

- » 89 mL 2871322
- » 414 mL 2871423



ANGLE DRIVE FLUID

- ».95 L 2876160 » 9.5 L • 2872276
- SPORTSMAN, RANGER. RZR ANGLE DRIVE GEAR



CARBON CLEAN

Prevents ethanol corrosion, stabilizes fuel, and cleans fuel injectors, piston ring lands, intake systems, and combustions chambers. Helps maintain peak HP and

» 355 mL • 2881413

ADVANCED FUEL TREATMENT

stabilizes fuel for up to 2 years. **Dual-antioxidant formula** protects against gum and varnish for easy starting.

- » 355 mL 2881416
- » 9.5 L 2881417

TIRE SEALANT

HOW IT WORKS

Tire sealant remains liquefied inside your tire until a leak develops in the tire or wheel.



Once a leak occurs, the tire sealant rushes out of the tire and quickly creates a permanent solid plug.

The plug maintains the pressure of the tire so you can continue your ride.



PREMIUM TIRE SEALANT

- Instantly seals and repairs rim, bead leaks, and punctures up to 0.64 cm on standard tires, and 1.9 cm on heavy ply
- · Helps maintain air pressure for the life of
- · Helps seal the tire bead against the wheel
- · 100% water soluble for easy cleanup · Will not rust, corrode, or pit wheels
- Creates permanent repair
- Remains fluid and effective in temperatures down to -43° C
- · Easily installed through existing tire valve
- stem with valve core removed
- » 946 mL 2830484 » 3.8 LITER • 2830485
- » 19 LITER 2830486
- » 19 LITER PUMP 2830487 » 208 LITER • 2830489
- » 1041 LITER 2830488

POLARIS ENGINEERS PARTS THAT PUSH THE LIMITS WITHOUT SACRIFICING STRENGTH AND DURABILITY.

We build our products so anyone with the right tools can maintain their vehicle from their own garage - and get them back on the trails where they belong.

MAINTENANCE

BREAK-IN PERIOD

The break-in period for your new RANGER is the first 25 hours of operation, or the time it takes to use the first two tanks of fuel. No single action on your part is as important as a proper break-in period. Careful treatment of a new engine will result in more efficient performance and longer life for the engine. Perform the listed procedures carefully.

three hours of operation will damage close-fitted engine parts. Do not operate at full throttle or high speeds for extended periods during the first three hours of use.

AIR FILTERS

FOR THE LIFE OF YOUR RIDE

Critical to engine performance and reliability. A clogged air filter can restrict severe conditions.

Check your brakes if you are close to the recommended service interval, hear grinding when applying the brakes, your vehicle is taking longer to stop or if you to engage the brakes. Check the brake discs for signs of cracks, excessive corrosion or warning.

If the brake pads are contaminated with oils or grease (petroleum products), brake

HALF SHAFT

Extreme elements can contribute

DRIVE BELTS

air flow to the engine leading to reduced engine performance. Dirt and debris ingestion can damage the engine leading to reduced engine life or catastrophic failure. Polaris recommends changing the vehicle's air filter at the specified intervals outlined in the owner's manual, which may be shorter if your vehicle is subject to

BRAKE PADS

have to apply more pressure to your pedal

pads have to be discarded and replaced.

Discs need to be cleaned with brake cleaner or alcohol based cleaner only.

to axle failure when grease escapes the inint. This usually occurs if the CV boot becomes compromised. Full replacement or part specific available

Polaris Engineered belts deliver unmatched performance for your off-road vehicle. Developed and tested on all our engines for all environments and conditions. Check your belt for delamination, hour glassing and glazing.

BREAK-IN PERIOD

- · Use lower gear (if available) while varying speeds and avoiding wide oper throttle for 8-16 km
- · If no low gear is available, vary at moderate speeds while avoiding wide open throttle for 80 km

OUR INVESTMENT

- · 32,187 kilometers of field testing
- · Thousands of dyno hours
- 18+ months of development
- (3.000+ design hours) per belt
- 1200+ vehicle validation hours
- · Collaboration with powertrain and clutch engineers

VOUR ADVANTAGE

- · No clutch recalibration
- Less wear and tear due to heat
- · Ensure maximum vehicle performance
- · More time riding, less time wrenching
- Produced in collaboration with powertrain and clutch engineers to ensure a perfect fit, maximum performance and ultimate durability

BATTERIES

Never leave a battery unattended during the storage season. To ensure your battery maintains its level of charge when unused for extended periods of time or during freezing weather, the battery should be connected to a BatteryMINDer®, P. 94. Be sure to check for corrosion from the terminals to the ends of the cables.

OIL FILTERS

Change oil filters with every oil change to provide the best protection for your engine. Superior engine protection keeps your engine operating at peak performance. Be sure to follow the suggested service intervals for oil/oil filter changes.

MAINTENANCE SCHEDULE

25 HRS/400 km

BREAK-IN MAINTENANCE

ENGINE OIL: CHANGE

GENERAL LUBRICATION: ALL FITTINGS, PIVOTS, CABLES, ETC.

> **AIR FILTER:** INSPECT & CLEAN

REPLACE AS NEEDED EXHAUST SYSTEM:

INSPECT & CLEAN INSPECT FOR LEAKAGE OR CARBON BUILD UP AT JOINTS

INSPECT & CLEAN SCREEN TYPE SPARK ARRESTOR

50 HRS/800 km

MONTHS

EXHAUST SYSTEM:

INSPECT & CLEAN INSPECT FOR LEAKAGE OR CARBON BUILD UP AT JOINTS INSPECT & CLEAN SCREEN TYPE SPARK ARRESTOR

GENERAL LUBRICATION: ALL FITTINGS, PIVOTS. CABLES, ETC.

> DRIVE BELT: **INSPECT & ADJUST** REPLACE AS NEEDED

100 HRS/1600 km

MONTHS

ENGINE OIL: CHANGE

DRIVE BELT: INSPECT & ADJUST

TRANSMISSION

EXHAUST SYSTEM: INSPECT & CLEAN INSPECT FOR LEAKAGE OR

REPLACE AS NEEDED FLUID: CHANGE

CARBON BUILD UP AT JOINTS INSPECT & CLEAN SCREEN TYPE SPARK ARRESTOR

EXHAUST SYSTEM:

MONTHS

ENGINE OIL: CHANGE

150 HRS/2400 km

BATTERY: TEST, CLEAN, & CHECK FLUID LEVEL

INSPECT & ADJUST REPLACE AS NEEDED

TIRES:
INSPECT CONDITION & PRESSURE

INSPECT & CLEAN INSPECT FOR LEAKAGE OR CARBON BUILD UP AT JOINTS

INSPECT & CLEAN SCREEN TYPE SPARK ARRESTOR

REPLACE AS NEEDED DRIVE BELT:

> **EXHAUST SYSTEM: INSPECT & CLEAN** INSPECT FOR LEAKAGE OR CARBON BUILD UP AT JOINTS

> > INSPECT & CLEAN SCREEN TYPE SPARK ARRESTOR

200 HRS/3200 km

MONTHS

ENGINE OIL:

BRAKE PADS

REPLACE AS NEEDED

SPARK PLUGS:

REPLACE AS NEEDED

INSPECT

& FLUID: INSPECT & CLEAN

CHANGE

350 HRS/4020 km MONTHS

ENGINE OIL: CHANGE

BATTERY: TEST, CLEAN, & CHECK FLUID LEVEL REPLACE AS NEEDED

DRIVE BELT: **INSPECT & ADJUST** REPLACE AS NEEDED

GENERAL LUBRICATION: ALL FITTINGS, PIVOTS. CABLES, ETC.

EXHAUST SYSTEM: INSPECT & CLEAN INSPECT FOR LEAKAGE OR CARBON BUILD UP AT JOINTS INSPECT & CLEAN SCREEN
TYPE SPARK ARRESTOR



ENGINE OIL: CHANGE

AIR FILTER: INSPECT, CLEAN REPLACE AS NEEDED

COOLANT: CHECK LEVEL **REPLACE EVERY 2 YEARS**


GEARCASES: CHECK OIL LEVEL

EXHAUST SYSTEM: INSPECT & CLEAN INSPECT FOR LEAKAGE OR CARBON BUILD UP AT JOINTS INSPECT & CLEAN SCREEN TYPE SPARK ARRESTOR OWNER'S MANUAL FOR ADDITIONAL RECOMMENDED **SERVICE ITEMS** AND VEHICLE-**SPECIFIC TIMING**

EAVY LTY PARTS

All Polaris parts are developed and tested to help you get the most out of your ride. Now, we're taking the passion of our riders, workers, and outdoor enthusiasts to the next level with HD Parts. These heavyduty parts are engineered for riders who want greater durability and enhanced performance. HD Parts are designed and tested to handle greater wear and tear under all weather conditions. This means longer ride times with less service interruptions and related costs.









MUD



COLD



EXTREME HEAT UP TO 54° C



HEAVY PAYLOADS



EXTENDED LIFE

SUSPENSION BOOTS'

- Thicker, stronger boot material better withstands cuts and tears
- Prevents the intrusion of water and contaminants, increasing joint life
- More resistant to cracking due to aging

BRAKE PADS*

- · Longer wear life
- Improved braking in wet & muddy conditions

WHEEL BEARINGS*

- Utilizes a triple lip seal for improved protection against mud and debris
- Longer life between service and replacement
- Specifically designed for Polaris vehicles

TIRES*

- · Increased tread life
- Material and design for enhanced puncture resistance

LUBRICANTS*

- High-temperature engine protection
- Increased rust and corrosion protection
- Reduced chance of thermal breakdown in high-temp environments

BATTERIES*

Improved starting in cold/poor conditions means increased performance of accessories and longer vehicle operation.

- Larger Capacity
 Measured in Ah (Ampere Hours)
 HD batteries store more energy
- Higher Output
 Measured in CCA (Cold Cranking Amps)
 HD batteries deliver more power when
 starting and power more auxiliary items

SERVICE PARTS

Polaris Engineered service parts deliver unmatched performance and fit for your off-road vehicle.

All service parts are engineered specifically for your machine. Which means everything is designed, tested and perfected to maximize the life of your ride. Getting Polaris Engineered parts is a decision that pays off in the long run, because it ensures there is a long run.



VISIT YOUR POLARIS DEALER TO SHOP FOR SERVICE PARTS.



FOR THE LIFE OF YOUR RIDE

Maintenance is the key to keeping your Polaris off-road vehicle performing at its peak. Items like belts, lubricants, and batteries represent only a few of these critical items engineered specifically by Polaris.



POLARIS ENGINEERED **DRIVE BELTS**

TESTED, PERFECTED

We test each belt on the intended vehicle – we don't just try to make an existing belt "just work".

- Amery Kuhl, Polaris CVT System Engineer

OUR INVESTMENT

- 32,187 km of field testing
- Thousands of dyno hours
- ·18+ months of development (3,000+ design hours) per belt
- 1200+ vehicle validation hours
- · Collaboration with powertrain & clutch engineers

YOUR ADVANTAGE

- No clutch recalibration
- · Less wear & tear due to heat
- Ensure maximum performance of your vehicle
- More time out riding, less time wrenching

OUR INVESTMENTS ENSURE POLARIS BELTS
OUTPERFORM YOUR EXPECTATIONS.

IT SECURELY IT SAFELY

BatteryMINDer®

ENSURE YOUR RIDE IS READY WHEN YOU ARE.

- · Add years of capacity, power and range to new and older batteries, regardless of type or brand
- · Never over- or under-charged in any temperature
- Leave your vehicle connected for months and return to fully charged and conditioned batteries
- · Recover older or weak batteries that would normally need to be replaced
- Charge and maintain extra backup batteries as well as those in your vehicle
- · Automatic turn-on, sleeps while keeping your batteries at full charge
- · Easy push-button selector to change battery type or time



Diagnoses battery's

failing batteries

NEW

BATTERY MAINTENANCE TIPS

Extend your battery life with a BatteryMINDer® and these tips.

- 1. Store batteries in a cool. dry location.
- 2. Check that the battery connections are tight. Cables should not be able to be rotated or shifted by hand.
- 3. If your battery has a drain tube, make sure it is free of clogs.
- 4. Clean your battery use a soft brush to scrub the top of the battery. Use baking soda
- Connect a BatteryMINDer* after using your vehicle even if the vehicle is in regular use.

BATTERYMINDER® ACCESSORIES



BatteryMINDer⁶ 3.7 m ĆABLE

KEY FEATURES

- · Made with heavy-duty 16 gauge black zip cord featuring automotive SAE
- » 2830410

VOI TAGE



Designed for high

sealed hatteries

ormance specialty AGM

BatteryMINDer* VPP-12:12/24 VOLT VEHICLE POWER PLUG

- Allows easy connection to vehicle's battery through lighter or 12/24V power port with replaceable 15 amp fuse.
- » 2830518



Easy to use

economical

BatteryMINDer® SPLITTER

- Connect two batteries simultaneously for easy
- · Includes a set of ring
- » 2830409



replaceable fuse

Convertible

or bench top use

BatteryMINDer® RING TERMINAL

- Features 61 cm long 18-gauge wire
- · Plug has standard .8 cm negative and .95 cm positive
- Replaceable 15 amp in-line fuse for circuit protection

» 2830437



BatteryMINDer* EZ COŃNECT

- · Allows for quick and easy connecting and disconnecting of your BattervMINDer
- · Includes a set of ring
- » 2830411





185 cm

POLARIS FLEX JUMPSTARTER

- · 12,000 mAh capacity. Two 5V/2.1A USB outputs, 200-lumen flashlight, and a digital battery life monitor. Includes storage case, smart jumper cables, car charger, wall
- » 2830495



LIFT ATTACHMENTS

your vehicle

▶ 544 kg • 2830424

 Add the appropriate attachment to use your lift for all your off-road vehicles

POLARIS VEHICLE LIFT

• Get fast, easy access to the underside of

· Manual and pneumatic operation available · Raises vehicle up to 82 cm to make repairs and maintenance faster and easier

- → ATV/POLARIS ACE 2830427
- > SNOWMOBILE 2830426



- charger, and user guide.

 Jumpstart any engine up to 6.4L. The Polaris Flex Jumpstarter is small enough to be stored in your glovebox and holds its charge so you can count on it when it's needed.

POLARIS X3 CREEPER

- Three positions: flat, 45-degree angle or seated work stool
- · Helps you perform any repair with ease
- Stay dry and warm away from cold, wet cement floors
- · Easily stores away when not in use
- » BLACK 2830429

SHOP ACCESSORIES



POLARIS MAGNETIC PARTS TRAY

» SILVER • 2830432

» BLACK • 2830435



POLARIS 8.4 cm **TELESCOPIC MAGNET**

RATCHETING DRIVER » BLACK / BLUE • 2830434



POLARIS 30.5 cm HI-TORQUE POLARIS LED POCKET **FLASHLIGHT**

» BLACK • 2830436

CV BOOT REPAIR KIT

- · A quick trail side fix to increase trail time
- The flexible and durable boot material expands over a cone tool for CV boot repairs, without disassembling CV axles
- · Universal fit works as a temporary fix for most powersports axles
- · All components fit inside the cone, and a cover is provided for compact durable storage
- · Easily fits in a cargo box, attached to the roll cage, in the glovebox, or many other storage locations



contained inside cone

UTV CV BOOT REPAIR KIT

· Kit includes the following items:

FIX ON THE GO | TEMPORARY COVERAGE

- (1) Expandable XL CV Boot
- (1) Reusable Cone Tool
- (2) CV Boot Clamps • (1) Tube of Silicone Lube
- (1) Grease Packet
- (1) Cone Cover » 2830526

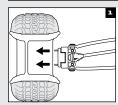
UTV TRAIL BOOT ONLY

» 2830527

ATV

- » CV REPAIR KIT 2830528
- » TRAIL BOOT ONLY 2830529

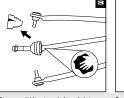
HOW TO INSTALL



Remove wheel and axle nut



Remove brake caliper, hub, tie rod. and unner and lower hall inints



Remove old boot and clean joint.



large end first. See package for nuter host instructions



Spread silicone lube on entire cone tool. Slide boot over cone tool, joint/boot, clean sealing points and caliper, axle nut, tire and wheel. install clamps.



PROFESSIONAL

GRADE CLEANERS

Concentrated professional grade formula powers through vehicle buildup, dirt and grease with a spot-free rinse. Treat up to 121 L Biodegradable product.

VEHICLE

VEHICLE & EQUIPMENT WASH

Refer to your owner's manual for further instructions and torque specifications.
*Designed for temporary CV boot repair. Purchase the OEM CV Boot for a permanent repair.

CLEAN YOUR VEHICLE

PRE-TREAT

MUD SHIELD® PRE-TREATMENT

· Inhibits the adhesion of dirt, mud, and snow, making cleaning your vehicle faster and easier.

• Easy protection and shine-spray on, wipe off, and go.

For ideal use on painted and plastic surfaces

» 473 mL AEROSOL

CLEAN

XP WASH®

- · Foaming, highlyconcentrated wash easily removes the most stubborn and intense dirt build-up.
- » 946 mL

SHINE **I**

Contains carnauba wax.

POLARIS

POLISH

» 335 mL

- Effortless biodegradable, high-performance wash ideal for removing dirt, oils and carbon-simply spray on, spray off and go.
- » 946 mL

» 473 mL AEROSOL

NEVER RUST SPRAY®

lubricating metal surfaces.

Synthetic formula highly resistant to water

protects against rust and corrosion while

XP SPRAY WASH®

ALL-PURPOSE CLEANER

- · Professional grade, non-streak, foam formula cuts through grease, dirt and film leaving an invisible, dirt-resistant barrier for long-lasting

GLASS

» 473 mL

- results.
- » 473 mL

CLEANER

· Spray and wipe formula-cleans, polishes, and

protects plastic and painted surfaces.

» 473 mL

INSTANT

- Heavy-duty foam non-streak formula cuts through grease, dirt, dried bugs and film leaving a crystal clear dirt-resistant barrier for long-lasting results.

SHINE & DETAILER

» 19 L • 2830422

SHOP

ALL-PURPOSE CLEANER PLUS

- » 3.8 L 2830414
- » 19 L 2830416

CLEAN YOUR SHOP

TOWELS I

POLARIS SHOP TOWELS

- » 200 CT WITH DISPENSER 2830402 » 200 CT REFILL • 2830403
- » 64 CT REFILL 2830440



POLARIS HEAVY-DUTY SCRUBBER WIPES

90 CT • 2830441



HD CLEANER & DEGREASER

- » 19 L 2830420

BRING IT EVERYWHERE

TRAILERING



ALUMINUM ARCHED LOADING RAMPS

- » 193 × 30.5 cm 907 kg 2875384
- » 224 × 30.5 cm 1361 kg 2875386

LIGHTWEIGHT TRI-FOLD RAMPS

- · Ramp folds up for transport
- · Capacity for up to 680.7 kg
- · Safety straps included » 183 × 129.5 cm • 2875385
- » 208 × 129.5 cm 2875860

FOLDING ALUMINUM ARCHED RAMPS

- Ramp folds up for transport
- · Capacity up to 1360.8 kg
- · Safety straps included
- » 224 × 30.5 cm 2875387

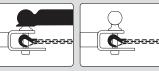
Removable ball

• HD 1.6 cm pin and clip

3:1 HITCHES

HITCHES .

VERSATILE 3 IN 1 FUNCTIONALITY



HOOK

- BALL -
- · Ball, pin and hook design · Durable, rust resistant steel with black powdercoated finish

 - HITCH WITH 5 cm BALL
 - » 5 cm x 5 cm RECEIVER 2830522
- » 3 cm x 3 cm RECEIVER 2830523



- · Designed to work with 3:1 Hitch
- » 2830524



- » 5 cm RECEIVER TONGUE
- » FRONT HITCH RECEIVER 2878846

5 cm HITCH

2875320

BALL MOUNT



- 1.9 cm SHANK » 5 cm BALL • 2877603
- » 4.8 cm BALL 2877602



RECOVERY STRAP

· 8,165 kg Breaking Strength / 4,082 kg Max. Vehicle Weight

STRAPS & ROPES

- Built in strap wrap easy storage
- · Loops sewn in to webbing
- 1 Strap bag
- » 2884033



5.1 cm x 6.1 m 4536 kg RATCHET STRAP

- · Heavy duty webbing
- 4,536 kg Maximum Load / 1,497 kg Working Load · Floating D-Rings
- · Double J-Hooks » 2884032



· 3.8 cm 1,361 kg breaking strength

· Keeps tension on tie-down straps to

3.8 cm x 4.6 m 2495 kg

RATCHET STRAP

· 2.495 kaMaximum Load

/831 kg Working Load

· Heavy duty webbing

· 2 Pack

» 2884031

SHOCK STRAPS

- 2 Pack
- » 2883296
- » 2883295 3.8 cm x 2 m

COVERS

2-SEAT & CREW TRAILERING COVERS

- » 2880632 · 570/500/EV EVILION '16-18 EV '15-20 570 '15-20
- » 2880633 570 CREW CREW 570-4 '15-20



3-SEAT & CREW TRAILERING COVERS

- 2883419 · XP 1000
- XP 900 '13-19 XP 1000 '17-20 1000 '20
- 2883840 CREW XP 1000/900/DIESEL
- XP 1000 '18, CREW XP 900 '15-19, CREW XP 1000 '17-20, CREW 1000 '20
- 2882160 POLARIS PURSUIT CAMO SxS FIELD COVER XP 900 '13-19, XP 1000 '17-20, EV LI ION '16-18, EV '11-20, CREW XP 1000 '19-20,
- CREW 1000 '20, 570 FULL-SIZE '17-20, 570 '14-20, 500 '11-20, 1000 '20





COOLING SHIRTS



RIDING JERSEYS & GLOVES







BOLD TECHNICAL **GEAR** TO **INSPIRE EVERY ADVENTURE**

LAYERING



Cooling fabric designed with sun protection in mind. Our chemical-free fabric

attainable, blocking 98% of harmful UV rays. Available in long and short sleeve.

Coolcore" reduces the surface temperature on our cooling shirt up to 30%, so you don't overheat. It carries a 50 Ultraviolet Protection Factor rating, the highest

MEN'S TRAIL MID-LAYER S-3XL NAVY | 2860552 **GRAY** | 2869925 Wind blocking layer on chest · 280 grams of breathable fleece

SHORT SLEEVE COOLING SHIRTS

WOMEN'S

S-3XL | 2860636

MEN'S

S-3XL | 2860634

APPAREL & HELMETS

SHELL • Thermoplastic poly alloy outer shell

WEIGHT

· 1260 grams

FEATURES

STYLISH, LIGHTWEIGHT HELMET WITH 509° FIT AND FINISH

509[®] ALTITUDE HELMET

- Revolutionary neck brace-ready shell profile
- Specially designed expanded polyurethane chin insert
- Eight intake/exhaust vents
- · Universal camera mount included
- · Removable breath box included
- Three outer shell molds across eight sizes for excellent fit
- DOT- and ECE 22.05-approved





509 ALTITUDE CARBON HELMET

DURABLE, ULTRA LIGHTWEIGHT, CARBON FIBER

SHELL

· Full carbon fiber shell

WEIGHT

· 1100 grams

FEATURES

- Fidlock® magnetic chin strap technology, easy-on/off technology
- Revolutionary neck brace-ready
- shell profile
- · Removable breath box included
- · Universal camera mount included
- Eight intake /exhaust vent ports • Fully convertible for winter and
- · Three outer shell molds across eight
- sizes for excellent fit
- DOT- and ECE 22.05-approved



GOGGLES

KINGPIN 509° DIRT GOGGLE

PREMIUM MATERIALS. ATTRACTIVE PRICE

FEATURES

- · Oversized spherical lens delivers optimal peripheral vision
- Metal tear off posts provide strength and durability
- Quick-Change technology allows you to run the best lens tint for conditions



BLUE



ORANGE



BLACK



RED 2868670



LIME

TENACITY HELMET

ALL THE STYLE & PROTECTION IN OUR MOST AFFORDABLE HELMET

SHELL

WEIGHT

· 1450 grams

· Injection-molded plastic

- · Stay cool when pushing the limits with oversized mouth intake and top vents with six rear exits
 - · Stay warm on cold days with optional breath deflect or insert (sold separately)

FEATURES

- · Removable, machine-washable liner keeps
- things fresh ride after ride
- DOT- and ECE 22.05-approved



XS-2XL | 2868623





TEKVEST® ULTIMATE PROTECTION



TEKVEST® SUPERSOFT S-3XL | 2862190

- Zip-off fleece collar diffuses rising body heat to reduce fogging
- Large arm openings for unrestricted movement · Drop-tail design for extended coverage
- 2-stage pockets

TEKVEST® FREESTYLE S-3XL | 2862189



- Strong, protective ultra high molecular weight panels cover shoulders
- · Front and rear mesh panels promote cooling airflow
- · Large arm openings for unrestricted
- · Use off-roading and/or snowmobiling



TEKVEST® SHOULDER PADS S-3XL | 2862192

- Strong and protective Ultra High
- Molecular Weight Polyethylene Adjustable bicep strap
- Quick-attach design for installation or removal in seconds
- S-3XL | 2862191 · Adjustable side straps and arm straps

TEKVEST® YOUTH

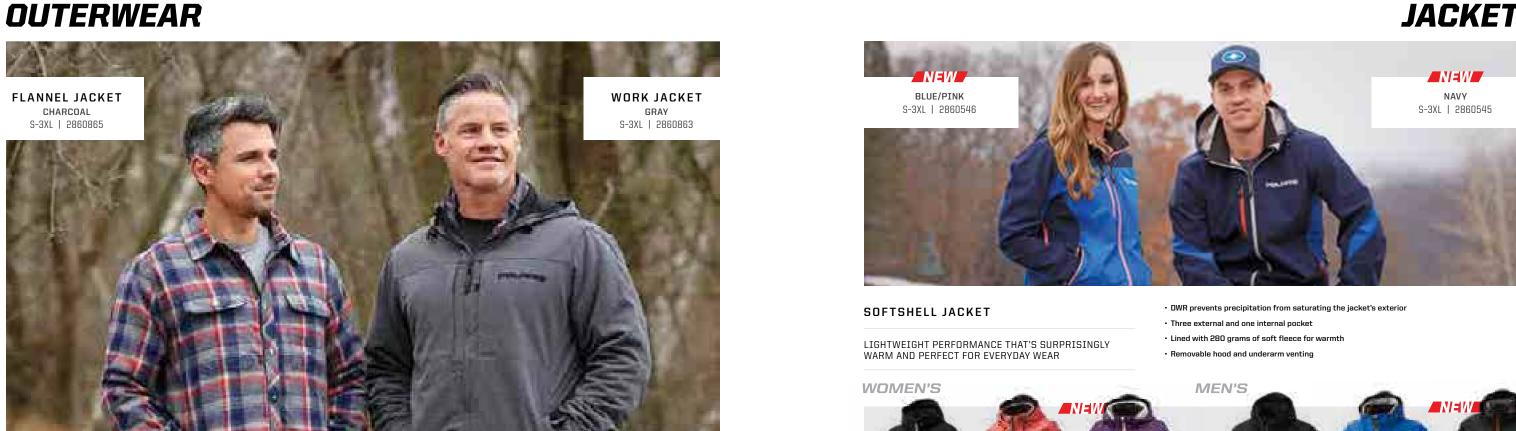
• Strong, protective ultra high molecular

weight panels cover shoulders Large arm openings for unrestricted





JACKETS



BLACK/LIME S-3XL | 2869920 S-3XL | 2860544 S-3XL | 2869921 S-3XL | 2860547 S-3XL | 2869918 S-3XL | 2869919

RAIN SUIT



RAIN JACKET

RAIN PANTS S-3XL | 2869528

• 100% waterproof lightweight and packable nylon

YKK° Zippers

· Rain jacket has removable hood

NEW

FLANNEL JACKET

Stylish and warm flannel shirt/jacket with front snap closure available in 2 colorways. Soft yet durable brushed flannel on the outside lined with warm Sherpa fleece on the inside. Available in Men's sizing S-3XL.

Ample storage with 5 total pockets:

- External pockets include 2 chest and 2 hand pockets with snap closures
- · One internal pocket with zip closure



BRONZE S-3XL | 2860864

NEW **WORK JACKET**

This warm and rugged jacket was engineered to be tough enough for work and stylish enough for play. The outer fabric is crafted with Nylon 6, a durable, non-stretch woven fabric that is rugged and tear resistant but feels like a soft, comfortable material. Protection and warmth with 100% nylon shell coated with durable water repellency (DWR).

External features:

- · Superior Durable Water Repellent (DWR) treatment provides water-resistance in the elements
 Four external pockets for maximum gear storage
- · Customized fit with Velcro® wrist closure cuffs

Internal features:

- \cdot 80 gram 3M $^{\circ}$ Thinsulate for warmth on chilly days
- Built in action back provides comfortable movement and increased range of motion
- Internal zipper pocket
- Brushed flannel trim



S-3XL | 2860862

OUTERWEAR BUILT TO WORK HARD 8 PLAY HARD

GRAY S-3XL | 2869527



LIFESTYLE





MEN'S GRAY | 2869536





CAPS



NIEW CAMO TRUCKER HAT One-Size BLACK | 2860613

PINK | 2860614

PATCH TRUCKER HAT

One-Size

BLACK | 2860597

NAVY | 2860598





RETRO TRUCKER HAT One-Size GRAY/RED | 2869542 GRAY/BLUE | 2869543



DASH SNAPBACK HAT One-Size BLACK | 2860595 GRAY | 2860596



FLEECE REVERSIBLE BEANIE One-Size CAMO/GRAY | 2868648 CAMO/BLAZE ORANGE | 2867756





KNIT PATCH BEANIE One-Size BLACK | 2860601 **GRAY** | 2860602



CORE SNAPBACK HAT

One-Size


BLACK | 2867762

NAVY | 2869544

S-3XL

105

GIFTS & BRANDED MERCHANDISE



AN=W

OLIVE | 2860837

中的现在分词和 NEW MEN'S CAMO TEE

GRAY | 2860709

BLACK | 2860710



BARWARE



POLARIS FLASK 2860812



WHISKEY ROCKS 2860813



POLARIS WOODEN COASTERS WITH **BOTTLE OPENER** 2860869



PINT GLASS (Set of 2) 2860815



CREDIT CARD BOTTLE OPENER 2860818

RECREATION/GARAGE



CARD DECK

2860816





PREMIUM COOZIE 2860829



SAMPLER

2860814

RANGER FLAG (.9 x 1.5 m)



POLARIS WOOD SIGN (26.7 x 61 cm) 2860866



POLARIS STEEL SIGN (35.6 x 91.4 cm) 2860868



POLARIS ALUMINUM SIGN 2860867





MINI RANGER TOY 2860820

RECOMMENDED RANGER PACKAGES SO YOU CAN WORK & PLAY HARDER

Choose an entire package or mix-and-match individual accessories.









DOMINATE ANY ENVIRONMENT



WHEELS & TIRES

SEE P. 52

TIRE: MUD XC

WHEEL: SHACKLE MATTE BLACK

POLARIS

MY20 RGR APP INTL • 9931028

Unless noted, trademarks are the property of Polaris Industries Inc. 509" is a registered trademark of Teton Outfitters, LLC. Apple "and App Store" are registered trademark of Apple Inc. Batteryminder is a registered trademark of Flouetouth is a registered trademark of Bluetouth Sig. Inc. Browning is a registered trademark of Browning Corporation Caliber" is a trademark of Caliber, Inc. Control Control